

**GEO-ACCESS MAPS** 

# For 3rd Quarter, 2023

The following Geo-Access maps are generated by the KanCare Managed Care Organizations (MCOs) each quarter and illustrate the geographical coverage of providers throughout the state for specific provider types. The format for the maps has been updated to reflect changes with KanCare 2.0 and in accordance with the Medicaid and CHIP Managed Care Final Rule.

The Geographic Mapping Reports allow KDHE to evaluate the growth of the network, identify gaps in coverage, monitor MCO compliance with the KanCare Network Adequacy Standards, and provide constructive feedback to the MCOs.

The provider categories included in the maps are listed below:

- Adult Primary Care Providers (PCPs)
- Pediatric Primary Care Providers (PCPs)
- OB/GYN
- Adult Behavioral Health (non-waiver)


- Pediatric Behavioral Health (non-waiver)
- Adult Specialists
- **Pediatric Specialists**
- Hospital

- Pharmacy
- **Dental and Vision**
- **Ancillary Services**
- HCBS (fixed-site)

DISTANCE IN MILES

Each map identifies the specialty and—where applicable—population for the service identified. Only providers contracted for the specified service are shown, including providers in border states. Provider service locations are identified on each map as a small dot and colored circles are used to represent the radius in miles from each provider service location (for the identified urban-rural classification). The size of each circle corresponds to distance requirements identified in the network standards.

For each map, a count will display the number of unique providers and locations. In some instances, many providers practice in a single location. Providers may also have multiple practice locations.



The index below identifies the classification indicators used in the maps. For all maps, the following scale is used.



# KanCare Managed Care Organization Mapped Provider Count Report *Aetna Better Health*

			URBAN & SE	URBAN & SEMI-URBAN		RURAL & FRONTIER	
Provider Specialty Type	# Unique	# Unique Locations	Percent of Members	Mean Distance from	Percent of Members	Mean Distance from	
	Providers		within Access Standard	Member to Provider	within Access Standard	Member to Provider	
				Туре		Туре	
Primary Care Physicians			20 MILES / 40	) MINUTES	30 MILES / 4	5 MINUTES	
Adult Primary Care Providers	2333	946	100.0%	1.3	100.0%	3.1	
Pediatric Primary Care Providers	2807	964	100.0%	1.5	100.0%	3.4	
OB/GYN			15 MILES / 30	) MINUTES	60 MILES / 9	0 MINUTES	
OB/GYN	451	418	100.0%	2.4	100.0%	8.3	
Behavioral Health			30 MILES / 60	) MINUTES	60 MILES / 9	0 MINUTES	
Adult Behavioral Health	4171	1273	100.0%	1.1	100.0%	5.0	
Pediatric Behavioral Health	5361	1294	100.0%	1.3	100.0%	5.4	
Specialist							
ADULT SPECIALIST			30 MILES / 60	) MINUTES	90 MILES / 1	35 MINUTES	
Allergy	49	166	99.7%	4.9	100.0%	29.8	
Cardiology	505	408	100.0%	2.2	100.0%	9.7	
Dermatology	71	208	100.0%	3.1	100.0%	16.3	
Gastroenterology	150	285	100.0%	2.3	100.0%	15.8	
General Surgery	469	449	100.0%	2.4	100.0%	6.6	
Hematology/Oncology	230	314	100.0%	2.3	100.0%	12.4	
Nephrology	130	218	100.0%	2.8	100.0%	17.3	
Neurology	336	373	100.0%	2.3	100.0%	11.6	
Ophthalmology	137	172	100.0%	3.2	100.0%	23.4	
Orthopedics	336	363	100.0%	2.4	100.0%	8.6	
Otolaryngology	145	149	100.0%	3.5	100.0%	24.4	
Physical Medicine/Rehab	114	182	100.0%	3.5	94.0%	35.2	
Plastic and Reconstructive Surgery	69	206	100.0%	3.7	92.4%	39.1	
Podiatry	63	83	100.0%	6.5	100.0%	21.3	
Psychiatrist	524	567	100.0%	1.7	100.0%	5.9	
NOTE: The standard for this specialty differs from	other specialties in t	his group.	15 MILES / 30 I	MINUTES 🔨	60 MILES / 90	MINUTES 🔨	
Pulmonary Disease	202	330	100.0%	2.2	100.0%	18.1	
Urology	121	196	100.0%	3.3	99.8%	18.9	



# KanCare Managed Care Organization Mapped Provider Count Report *Aetna Better Health*

			URBAN & SEMI-URBAN		RURAL & FRONTIER	
Provider Specialty Type	# Unique Providers	# Unique Locations	Percent of Members within Access Standard	Mean Distance from Member to Provider Type	Percent of Members within Access Standard	Mean Distance from Member to Provider Type
PEDIATRIC SPECIALIST			30 MILES / 60 MINUTES		90 MILES / 13	
Allergy	49	167	99.7%	4.8	100.0%	35.1
Cardiology	504	408	100.0%	2.4	100.0%	10.2
Dermatology	71	211	100.0%	3.3	100.0%	15.8
Gastroenterology	150	285	100.0%	2.5	100.0%	15.7
General Surgery	470	449	100.0%	2.6	100.0%	6.9
Hematology/Oncology	230	314	100.0%	2.4	100.0%	13.2
Neonatology	42	71	100.0%	6.3	85.7%	60.1
Nephrology	130	218	100.0%	3.0	100.0%	18.4
Neurology	336	372	100.0%	2.5	100.0%	12.5
Ophthalmology	137	172	100.0%	3.4	100.0%	26.1
Orthopedics	335	363	100.0%	2.6	100.0%	9.0
Otolaryngology	144	149	100.0%	3.7	100.0%	27.7
Physical Medicine/Rehab	114	181	100.0%	3.9	89.7%	45.9
Plastic and Reconstructive Surgery	69	208	100.0%	3.8	87.3%	50.0
Podiatry	63	83	100.0%	6.6	100.0%	22.5
Psychiatrist	523	570	100.0%	1.8	100.0%	6.4
NOTE: The standard for this specialty differs from	other specialties in t	his group.	15 MILES / 30 I	MINUTES 1	60 MILES / 90	MINUTES 🔨
Pulmonary Disease	202	331	100.0%	2.4	100.0%	21.7
Urology	121	195	100.0%	3.6	99.7%	18.3
Hospital			30 MILES / 60	) MINUTES	60 MILES / 9	0 MINUTES
Hospital	141	147	100.0%	4.4	100.0%	6.0
Pharmacy			10 MILES / 20	) MINUTES	30 MILES / 4	5 MINUTES
Pharmacy	645	638	99.9%	1.6	100.0%	4.0
Vision			30 MILES / 60	) MINUTES	60 MILES / 9	0 MINUTES
Optometry	404	297	100.0%	2.0	100.0%	8.5
Dental			20 MILES / 40	) MINUTES	30 MILES /4	5 MINUTES
Adult Dental Primary Care	297	218	100.0%	2.6	98.1%	9.0
Pediatric Dental Primary Care	343	243	100.0%	2.6	97.9%	8.9



# KanCare Managed Care Organization Mapped Provider Count Report *Aetna Better Health*

			URBAN & SEI	MI-URBAN	RURAL &	FRONTIER
Provider Specialty Type	# Unique	# Unique Locations	Percent of Members	Mean Distance from	Percent of Members	Mean Distance from
	Providers		within Access Standard	Member to Provider	within Access Standard	Member to Provider
				Туре		Туре
Ancillary Services			30 MILES / 60	) MINUTES	60 MILES / 9	00 MINUTES
Physical Therapy	728	244	100.0%	3.2	100.0%	13.7
Occupational Therapy	268	149	100.0%	3.7	94.2%	30.2
Speech Therapy	245	133	99.7%	5.4	92.9%	34.4
X-Ray	162	169	100.0%	4.1	100.0%	5.8
Lab	191	195	100.0%	4.0	100.0%	5.9
NOTE: The standard for this specialty differs from	other specialties in th	nis group.			30 MILES / 60 MINUTES 🏌	
			URBAN & SEI	MI-URBAN	RURAL &	FRONTIER
			30 MILES / 60	) MINUTES	60 MILES / 1	00 MINUTES
Provider Specialty Type	# Unique	# Unique Locations	Percent of Members	Mean Distance from	Percent of Members	Mean Distance from
	Providers	# Onique Locations	within Access Standard	<b>Member to Specialist</b>	within Access Standard	Member to Specialist
Adult Day Care PT 55/PS 410/PC S51	L01 & S5102					
FE Waiver Providers	153	170	100.0%	3.7	100.0%	12.8
Day Supports PT 55/PS 520/PC T202	21					
IDD Waiver Providers	133	172	100.0%	3.3	100.0%	17.1



# KanCare Managed Care Organization Mapped Provider Count Report Sunflower State Health Plan

			URBAN & SEMI-URBAN		RURAL & FRONTIER	
Provider Specialty Type	# Unique Providers	# Unique Locations	Percent of Members within Access Standard	Mean Distance from Member to Provider Type	Percent of Members within Access Standard	Mean Distance from Member to Provider Type
Primary Care Physicians			20 MILES / 40	) MINUTES	30 MILES / 4	5 MINUTES
Adult Primary Care Providers	3171	1275	100.0%	1.3	100.0%	2.7
Pediatric Primary Care Providers	4442	1314	100.0%	1.4	100.0%	3.0
OB/GYN			15 MILES / 30	) MINUTES	60 MILES / 9	0 MINUTES
OB/GYN	506	307	100.0%	2.6	97.7%	14.4
Behavioral Health			30 MILES / 60	) MINUTES	60 MILES / 9	0 MINUTES
Adult Behavioral Health	3035	1273	100.0%	1.1	100.0%	5.0
Pediatric Behavioral Health	4462	1322	100.0%	1.2	100.0%	5.3
Specialist						
ADULT SPECIALIST			30 MILES / 60	) MINUTES	90 MILES / 1	35 MINUTES
Allergy	34	29	93.5%	12.4	98.5%	48.9
Cardiology	401	236	100.0%	3.4	100.0%	14.1
Dermatology	56	64	99.0%	8.7	95.7%	43.7
Gastroenterology	139	96	100.0%	5.7	99.8%	36.2
General Surgery	400	348	100.0%	3.4	100.0%	6.4
Hematology/Oncology	181	83	100.0%	4.9	100.0%	28.7
Nephrology	117	86	100.0%	6.2	100.0%	27.7
Neurology	350	236	100.0%	3.4	100.0%	18.1
Ophthalmology	135	170	100.0%	3.3	100.0%	17.1
Orthopedics	305	240	100.0%	3.6	100.0%	9.6
Otolaryngology	132	122	100.0%	5.8	100.0%	29.4
Physical Medicine/Rehab	80	82	100.0%	5.5	99.3%	26.8
Plastic and Reconstructive Surgery	45	51	88.4%	14.9	94.1%	56.7
Podiatry	66	104	100.0%	5.1	100.0%	25.6
Psychiatrist	581	442	99.9%	2.0	99.9%	9.3
*NOTE: The standard for this specialty differs from	m other specialties in	this group.	15 MILES / 30	) MINUTES	60 MILES / 9	0 MINUTES
Pulmonary Disease	231	136	100.0%	4.8	100.0%	22.8
Urology	112	113	100.0%	6.2	99.8%	23.4



# KanCare Managed Care Organization Mapped Provider Count Report Sunflower State Health Plan

			URBAN & SEMI-URBAN		RURAL & F	RONTIER
Provider Specialty Type	# Unique	# Unique Locations	Percent of Members	Mean Distance from	Percent of Members	Mean Distance from
	Providers		within Access Standard	Member to Provider	within Access Standard	Member to Provider
				Туре		Туре
PEDIATRIC SPECIALIST			30 MILES / 60	O MINUTES	90 MILES / 1.	35 MINUTES
Allergy	35	30	94.4%	11.3	98.7%	49.8
Cardiology	401	237	100.0%	3.6	100.0%	15.0
Dermatology	56	67	99.9%	6.9	95.4%	44.9
Gastroenterology	140	96	100.0%	5.7	99.7%	38.2
General Surgery	403	348	100.0%	3.7	100.0%	6.5
Hematology/Oncology	184	85	100.0%	5.1	100.0%	30.0
Neonatology	109	31	90.0%	15.1	68.4%	94.9
Nephrology	120	88	100.0%	6.0	100.0%	27.1
Neurology	350	239	100.0%	3.6	100.0%	18.9
Ophthalmology	135	170	100.0%	3.5	100.0%	19.6
Orthopedics	308	241	100.0%	3.9	100.0%	9.9
Otolaryngology	134	122	100.0%	6.0	100.0%	31.3
Physical Medicine/Rehab	80	82	100.0%	5.6	99.2%	26.4
Plastic and Reconstructive Surgery	45	51	88.6%	14.6	90.6%	62.8
Podiatry	67	104	100.0%	5.1	100.0%	26.4
Psychiatrist	582	444	99.9%	2.1	99.9%	9.7
*NOTE: The standard for this specialty differs from	m other specialties in	this group.	15 MILES / 30	) MINUTES	60 MILES / 9	0 MINUTES
Pulmonary Disease	234	138	100.0%	5.0	100.0%	24.8
Urology	112	113	100.0%	6.4	99.7%	23.0
Hospital			30 MILES / 60	) MINUTES	60 MILES / 9	0 MINUTES
Hospital	281	335	100.0%	3.3	100.0%	5.3
Pharmacy			10 MILES / 20	) MINUTES	30 MILES / 4	5 MINUTES
Pharmacy	623	613	99.8%	1.5	100.0%	4.1
Vision			30 MILES / 60	) MINUTES	60 MILES / 9	0 MINUTES
Optometry	473	412	100.0%	1.8	100.0%	6.6
Dental			20 MILES / 40	) MINUTES	30 MILES /4	5 MINUTES
Adult Dental Primary Care	317	251	100.0%	2.9	99.9%	8.5
Pediatric Dental Primary Care	204	143	100.0%	4.1	88.9%	18.5



# KanCare Managed Care Organization

Mapped Provider Count Report

Sunflower State Health Plan

URBAN & SEMI-URBAN

RURAL & FRONTIER

Provider Specialty Type	# Unique	# Unique Locations	Percent of Members	Mean Distance from	Percent of Members	Mean Distance from
	Providers		within Access Standard	Member to Provider	within Access Standard	Member to Provider
				Туре		Туре
Ancillary Services	Ancillary Services			) MINUTES	60 MILES / 9	0 MINUTES
Physical Therapy	864	507	100.0%	2.3	100.0%	4.8
Occupational Therapy	364	343	100.0%	2.5	100.0%	8.1
Speech Therapy	299	236	100.0%	3.3	100.0%	20.2
X-Ray	201	206	100.0%	4.1	100.0%	8.2
Lab	217	230	100.0%	4.1	100.0%	8.8
*NOTE: The standard for this specialty differs from	other specialties in	this group.			30 MILES / 6	50 MINUTES
			URBAN & SEI	MI-URBAN	RURAL	& FRONTIER
			30 MILES / 60	) MINUTES	60 MILES / 1	00 MINUTES
Provider Specialty Type	# Unique	# Unique Locations	Percent of Members	Mean Distance from	Percent of Members	Mean Distance from
	Providers	# Onique Locations	within Access Standard	Member to Specialist	within Access Standard	Member to Specialist
Adult Day Care PT 55/PS 410/PC S51	L01 & S5102					
FE Waiver Providers	193	210	100.0%	1.9	100.0%	9.1
Day Supports PT 55/PS 520/PC T202	21					
IDD Waiver Providers	190	268	100.0%	2.2	100.0%	9.5

# KanCare

## KanCare Managed Care Organization Mapped Provider Count Report *United HealthCare*

KanCare		URBAN & SEI	MI-URBAN	RURAL & FRONTIER		
Provider Specialty Type	# Unique Providers	# Unique Locations	Percent of Members within Access Standard	Mean Distance from Member to Provider Type	Percent of Members within Access Standard	Mean Distance from Member to Provider Type
Primary Care Physicians			20 MILES / 40		30 MILES / 4	
Adult Primary Care Providers	3713	1197	100.0%	0.9	100.0%	2.0
Pediatric Primary Care Providers	3959	1209	100.0%	1.0	100.0%	2.2
OB/GYN			15 MILES / 30	) MINUTES	60 MILES / 9	0 MINUTES
OB/GYN	326	210	99.9%	2.6	100.0%	10.4
Behavioral Health			30 MILES / 60	) MINUTES	60 MILES / 9	0 MINUTES
Adult Behavioral Health	3934	1491	100.0%	0.8	100.0%	3.9
Pediatric Behavioral Health	4996	1564	100.0%	0.9	100.0%	4.0
Specialist						
ADULT SPECIALIST			30 MILES / 60	) MINUTES	90 MILES / 1.	35 MINUTES
Allergy	31	31	97.7%	6.8	100.0%	38.7
Cardiology	371	208	100.0%	2.9	100.0%	9.3
Dermatology	57	66	98.2%	6.2	99.7%	24.1
Gastroenterology	111	86	100.0%	4.7	95.5%	42.5
General Surgery	329	260	100.0%	2.5	100.0%	6.6
Hematology/Oncology	195	102	100.0%	3.7	100.0%	17.2
Nephrology	79	72	100.0%	4.0	99.7%	23.5
Neurology	230	125	100.0%	3.9	100.0%	16.5
Ophthalmology	122	148	100.0%	2.8	100.0%	15.7
Orthopedics	222	165	100.0%	2.9	100.0%	9.8
Otolaryngology	106	81	100.0%	4.2	100.0%	20.3
Physical Medicine/Rehab	78	104	100.0%	4.5	99.1%	22.9
Plastic and Reconstructive Surgery	44	54	97.3%	8.0	93.0%	53.5
Podiatry	48	71	100.0%	4.5	100.0%	17.6
Psychiatrist	550	460	100.0%	1.6	100.0%	5.6
NOTE: The standard for this specialty differs from	n other specialties in th	nis group.	15 MILES / 30 I	MINUTES 🔨	60 MILES / 90	MINUTES 🔨
Pulmonary Disease	134	100	100.0%	3.8	100.0%	25.3
Urology	114	90	100.0%	3.7	99.7%	16.0



# KanCare Managed Care Organization Mapped Provider Count Report *United HealthCare*

			URBAN & SEI	MI-URBAN	RURAL & FRONTIER	
Provider Specialty Type	# Unique	# Unique Locations	Percent of Members	Mean Distance from	Percent of Members	Mean Distance from
	Providers		within Access Standard	Member to Provider	within Access Standard	Member to Provider
				Туре		Туре
PEDIATRIC SPECIALIST			30 MILES / 60	) MINUTES	90 MILES / 13	35 MINUTES
Allergy	32	32	98.2%	6.7	100.0%	41.0
Cardiology	370	207	100.0%	3.0	100.0%	9.3
Dermatology	57	66	98.8%	6.0	99.7%	22.4
Gastroenterology	111	86	100.0%	4.7	93.9%	48.9
General Surgery	329	260	100.0%	2.6	100.0%	6.5
Hematology/Oncology	195	102	100.0%	3.9	100.0%	16.3
Neonatology	59	28	97.8%	8.1	68.8%	86.6
Nephrology	79	72	100.0%	4.0	99.7%	23.8
Neurology	233	125	100.0%	4.0	100.0%	16.8
Ophthalmology	122	148	100.0%	2.9	100.0%	18.3
Orthopedics	222	165	100.0%	3.1	100.0%	9.7
Otolaryngology	107	81	100.0%	4.3	100.0%	23.5
Physical Medicine/Rehab	79	104	100.0%	4.5	99.3%	22.5
Plastic and Reconstructive Surgery	44	54	97.9%	7.5	90.9%	59.2
Podiatry	48	71	100.0%	4.5	100.0%	16.7
Psychiatrist	551	461	100.0%	1.7	100.0%	5.8
NOTE: The standard for this specialty differs from	n other specialties in t	nis group.	15 MILES / 30 I	MINUTES 🔨	60 MILES / 90	MINUTES 🔨
Pulmonary Disease	134	100	100.0%	3.9	100.0%	26.5
Urology	114	90	100.0%	3.8	99.7%	17.7
Hospital			30 MILES / 60	) MINUTES	60 MILES / 9	0 MINUTES
Hospital	223	206	100.0%	2.8	100.0%	4.7
Pharmacy			10 MILES / 20	) MINUTES	30 MILES / 4	5 MINUTES
Pharmacy	695	660	99.9%	1.2	100.0%	3.0
Vision			30 MILES / 60	) MINUTES	60 MILES / 9	0 MINUTES
Optometry	460	487	100.0%	1.3	100.0%	4.8
Dental	·		20 MILES / 40	) MINUTES	30 MILES /4	5 MINUTES
Adult Dental Primary Care	315	192	100.0%	2.2	97.6%	8.5
Pediatric Dental Primary Care	372	222	100.0%	2.1	98.1%	8.1



# KanCare Managed Care Organization Mapped Provider Count Report *United HealthCare*

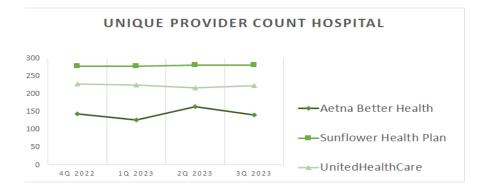
			URBAN & SEMI-URBAN		RURAL & FRONTIER	
Provider Specialty Type	# Unique	# Unique Locations	Percent of Members	Mean Distance from	Percent of Members	Mean Distance from
	Providers		within Access Standard	Member to Specialist	within Access Standard	Member to Specialist
Ancillary Services		30 MILES / 60	0 MINUTES	60 MILES / 9	00 MINUTES	
Physical Therapy	838	480	100.0%	1.7	100.0%	4.0
Occupational Therapy	367	352	100.0%	1.9	100.0%	4.6
Speech Therapy	355	317	100.0%	2.2	100.0%	4.6
X-Ray	300	259	100.0%	2.5	100.0%	4.7
Lab	277	242	100.0%	2.7	100.0%	4.7
NOTE: The standard for this specialty differs from	other specialties in th	nis group.			30 MILES / 60 MINUTES 🏠	
			URBAN & SEI	MI-URBAN	RURAL & I	RONTIER
			30 MILES / 60	O MINUTES	60 MILES / 1	00 MINUTES
Provider Specialty Type	# Unique	# Unique Locations	Percent of Members	Mean Distance from	Percent of Members	Mean Distance from
	Providers		within Access Standard	Member to Specialist	within Access Standard	Member to Specialist
Adult Day Care PT 55/PS 410/PC S5	101 & S5102					
FE Waiver Providers	142	159	100.0%	2.1	100.0%	10.6
Day Supports PT 55/PS 520/PC T202	21					
IDD Waiver Providers	165	304	100.0%	1.7	100.0%	6.3



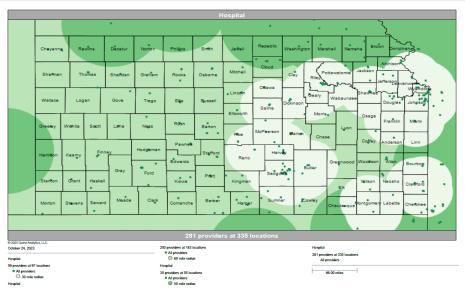
# Hospitals

**Quarterly Unique Provider Count** 

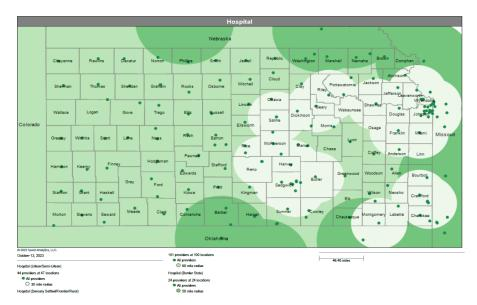
	4Q 2022	1Q 2023	2Q 2023	3Q 2023
Aetna Better Health	144	126	164	141
Sunflower Health Plan	278	278	281	281
UnitedHealthCare	227	225	216	223

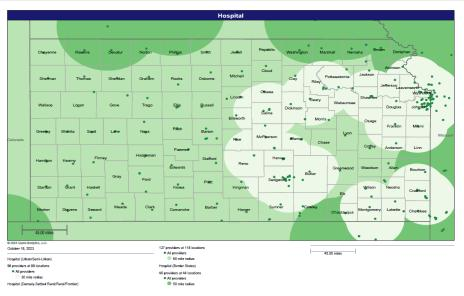


#### **Sunflower Health Plan**



#### **Aetna Better Health**



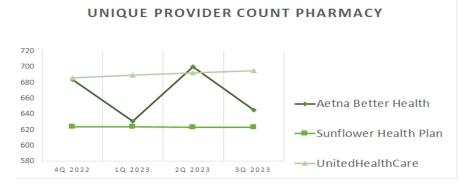




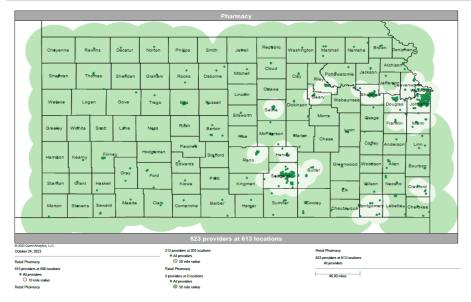
#### **Retail Pharmacy**

**Quarterly Unique Provider Count** 

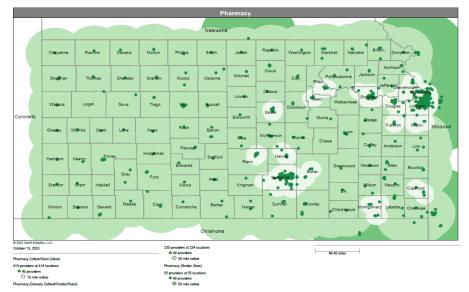
	4Q 2022	1Q 2023	2Q 2023	3Q 2023
Aetna Better Health	684	631	700	645
Sunflower Health Plan	624	624	623	623
UnitedHealthCare	686	689	692	695

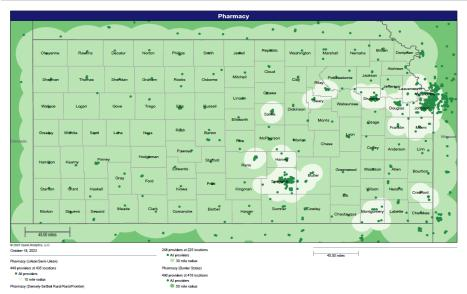


#### **Sunflower Health Plan**



#### Aetna Better Health



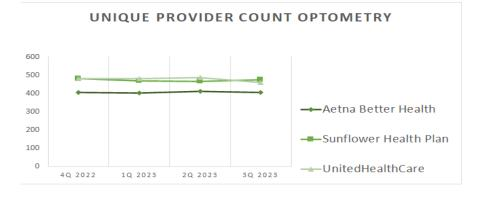




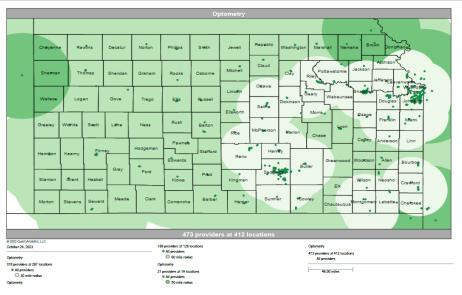
## Optometry

**Quarterly Unique Provider Count** 

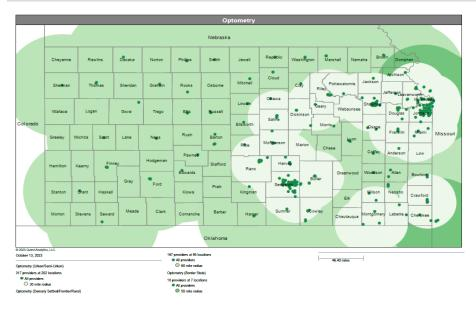
	4Q 2022	1Q 2023	2Q 2023	3Q 2023
Aetna Better Health	405	402	410	404
Sunflower Health Plan	479	468	465	473
UnitedHealthCare	480	480	486	460

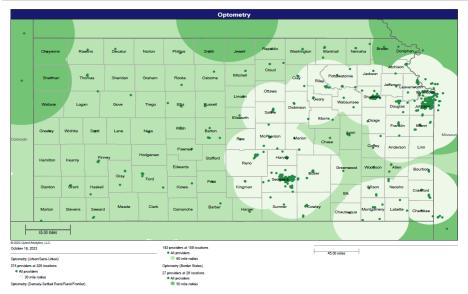


#### **Sunflower Health Plan**



#### **Aetna Better Health**



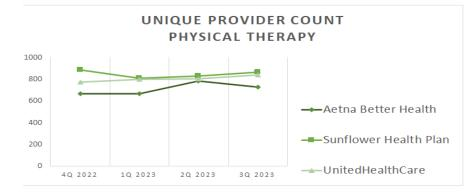




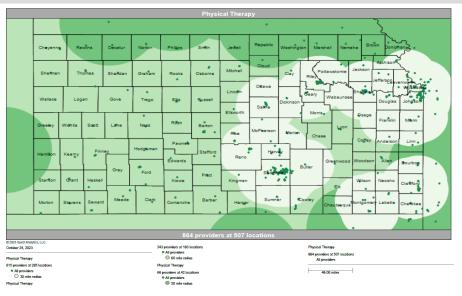
# Physical Therapy

#### **Quarterly Unique Provider Count**

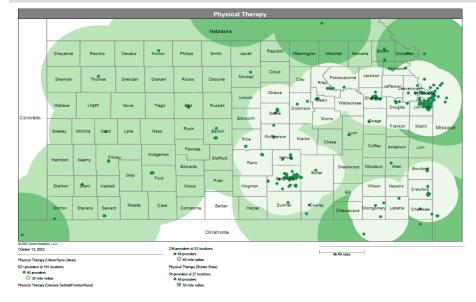
	4Q 2022	1Q 2023	2Q 2023	3Q 2023
Aetna Better Health	665	667	781	728
Sunflower Health Plan	883	809	831	864
UnitedHealthCare	775	798	804	838

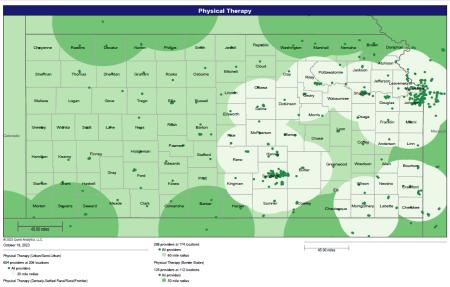


#### **Sunflower Health Plan**



#### **Aetna Better Health**



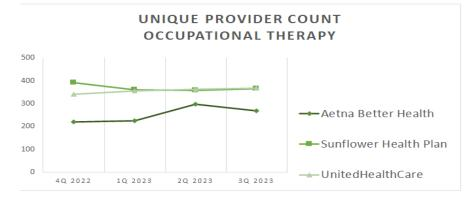




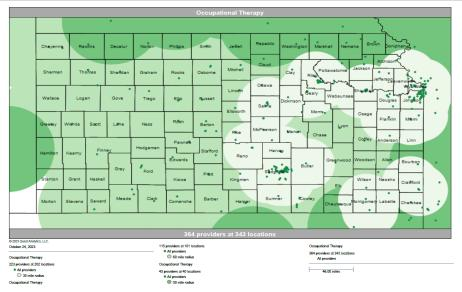
# Occupational Therapy

# Quarterly Unique Provider Count

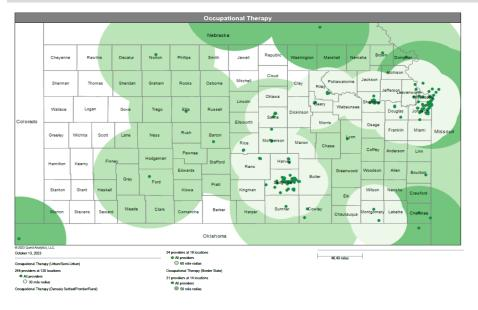
	4Q 2022	1Q 2023	2Q 2023	3Q 2023
Aetna Better Health	220	225	298	268
Sunflower Health Plan	392	361	358	364
UnitedHealthCare	341	355	363	367

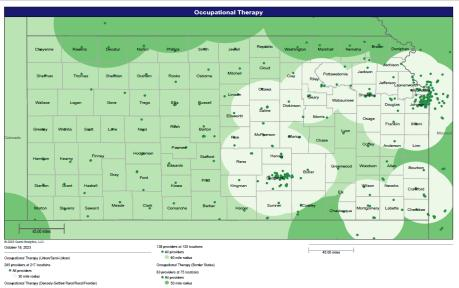


#### **Sunflower Health Plan**



#### **Aetna Better Health**



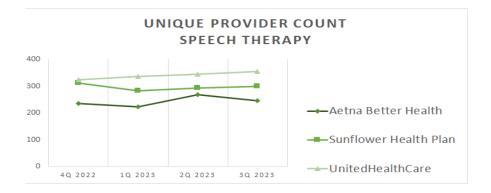




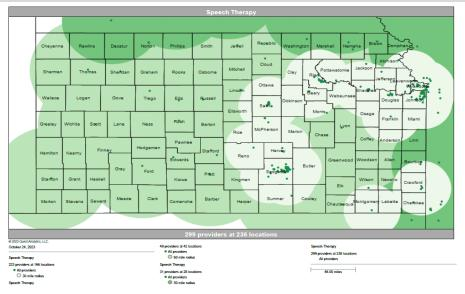
# Speech Therapy

#### **Quarterly Unique Provider Count**

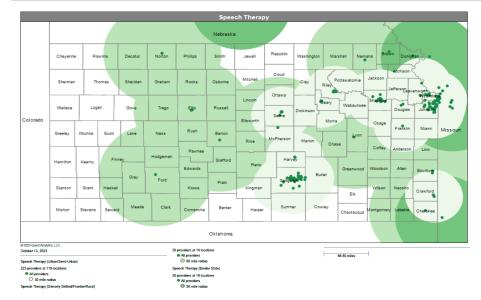
	4Q 2022	1Q 2023	2Q 2023	3Q 2023
Aetna Better Health	234	223	267	245
Sunflower Health Plan	312	283	293	299
UnitedHealthCare	323	336	344	355

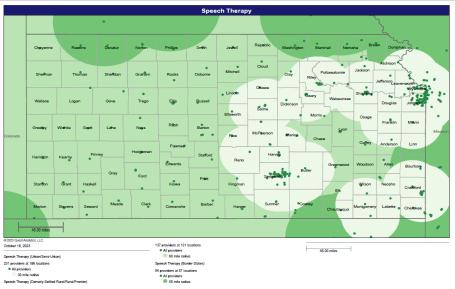


#### **Sunflower Health Plan**



#### Aetna Better Health



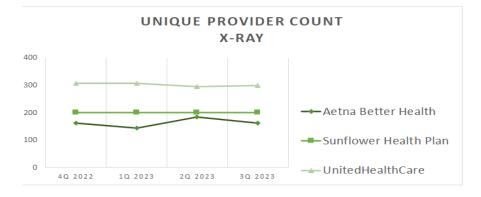




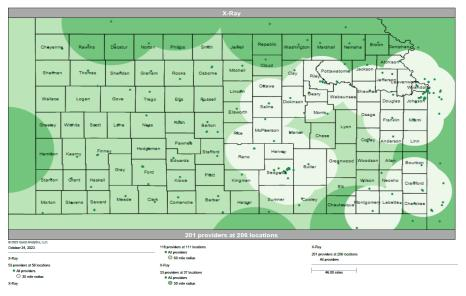
#### X-Ray

**Quarterly Unique Provider Count** 

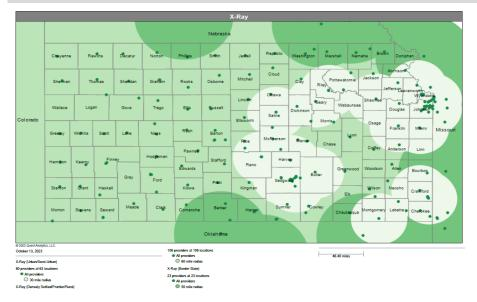
	4Q 2022	1Q 2023	2Q 2023	3Q 2023
Aetna Better Health	161	143	184	162
Sunflower Health Plan	201	201	201	201
UnitedHealthCare	307	307	<b>295</b>	300

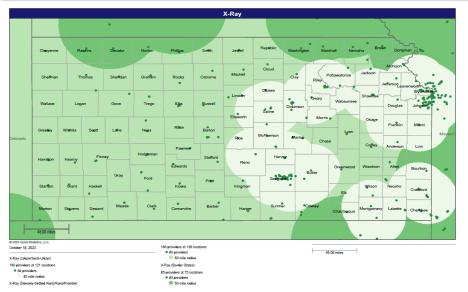


#### **Sunflower Health Plan**



#### **Aetna Better Health**





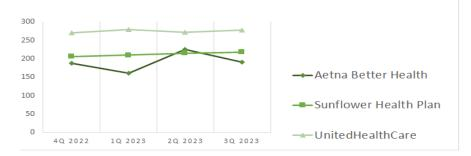


# Laboratory Services

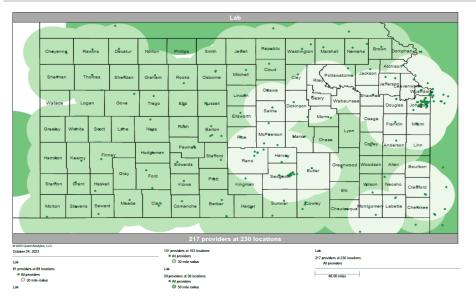
#### **Quarterly Unique Provider Count**

	4Q 2022	1Q 2023	2Q 2023	3Q 2023
Aetna Better Health	187	161	225	191
Sunflower Health Plan	206	209	214	217
UnitedHealthCare	269	278	271	277

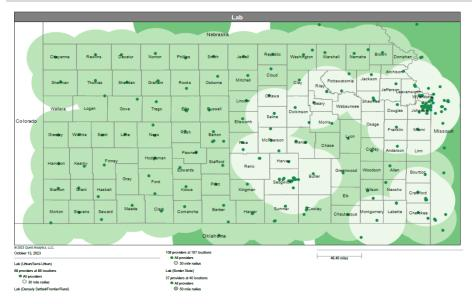
#### UNIQUE PROVIDER COUNT LABORATORY

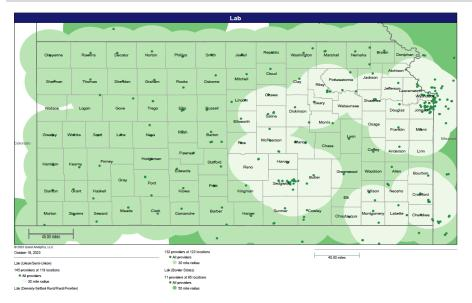


#### **Sunflower Health Plan**



#### **Aetna Better Health**



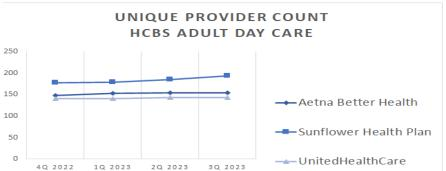




# **HCBS Adult Day Care**

Quarter	ly U	Inique	Provid	er Count
---------	------	--------	--------	----------

	4Q 2022	1Q 2023	2Q 2023	3Q 2023
Aetna Better Health	148	152	153	153
Sunflower Health Plan	177	178	184	193
UnitedHealthCare	140	140	142	142

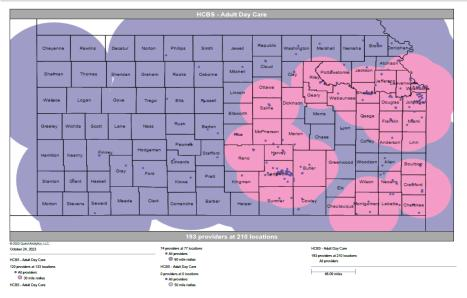


3Q 2023

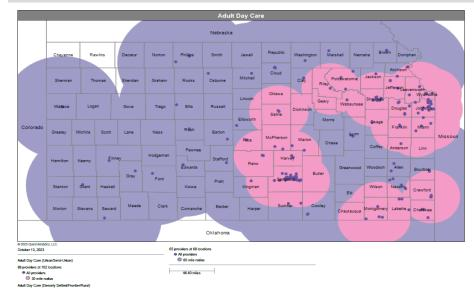
#### **Sunflower Health Plan**

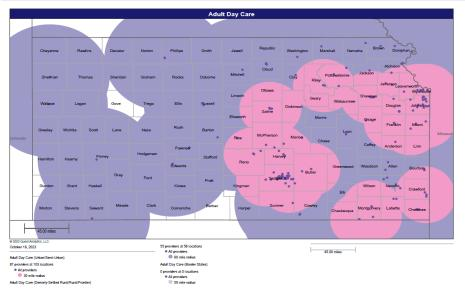
1Q 2023

2Q 2023



#### Aetna Better Health





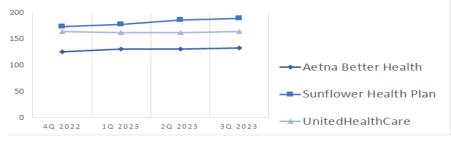


#### **HCBS Day Supports**

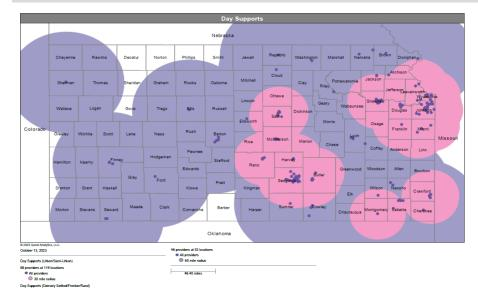
#### **Quarterly Unique Provider Count**

	4Q 2022	1Q 2023	2Q 2023	3Q 2023
Aetna Better Health	126	131	131	133
Sunflower Health Plan	174	178	186	190
UnitedHealthCare	164	162	162	165

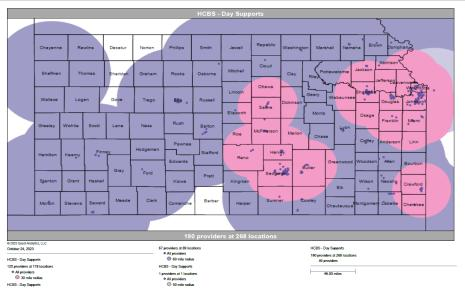


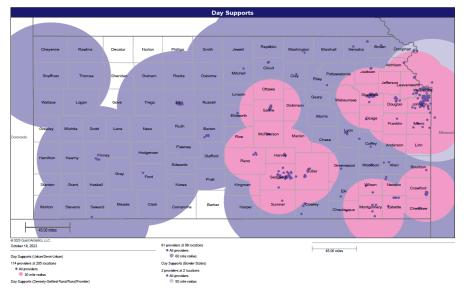


#### **Aetna Better Health**



#### **Sunflower Health Plan**







KanCare Managed Care Organization

Network Access As of October 1, 2023

# Description of Provider Types and Specialties

Provider Type/Specialty	Description
Primary Care Provider (PCP)	<ul> <li>All KanCare members will select or be assigned to a PCP. The KanCare MCOs contract with PCPs to provide, to their members, primary care services including: <ul> <li>Basic diagnosis and treatment of common illnesses and medical conditions</li> <li>Counseling and education on safe health behaviors, self-care skills, treatment options, and preventive services</li> <li>Referrals to specialists for treatment and management of more complex conditions</li> </ul> </li> <li>Family practitioners, general practitioners, internists, pediatricians, OB/GYNs, and other types of providers contracted to fulfill this purpose, may function as PCPs. In addition, physician assistants and nurse practitioners supporting the types of physicians listed above may function as PCPs. The access standard for urban and semi-urban counties is that a PCP be available within 20 miles of the member's residence. For rural and frontier counties, a PCP should be available within 30 miles of the member's residence.</li> </ul>
Allergy	Allergists are doctors who specialize in diagnosis, treatment and management of allergies, asthma and immunologic disorders. The KanCare MCOs contract with allergists to provide these services to their members. The access standard for urban and semi-urban counties is that an allergist be available within 25 miles of the member's residence. For rural and frontier counties, an allergist should be available within 100 miles of the member's residence.
Cardiology	Cardiologists are doctors who specialize in diagnosing and treating diseases or conditions of the heart and blood vessels—the cardiovascular system. The KanCare MCOs contract with cardiologists and cardiovascular surgeons to provide these services to their members. The access standard for urban and semi-urban counties is that a cardiologist be available within 25 miles of the member's residence. For rural and frontier counties, a cardiologist should be available within 100 miles of the member's residence.
Dermatology	Dermatologists are doctors who specialize in diagnosis, treatment, and prevention of skin diseases or skin cancers. The KanCare MCOs contract with dermatologists to provide these services to their members. The access standard for urban and semi-urban counties is that a dermatologist be available within 25 miles of the member's residence. For rural and frontier counties, a dermatologist should be available within 100 miles of the member's residence.
Internal Medicine	Physicians specializing in internal medicine, internists, deal with the prevention, diagnosis, and treatment of adult diseases. The access standard for urban and semi-urban counties is that an internist be available within 25 miles of the member's residence. For rural and frontier counties, an internist should be available within 100 miles of the member's residence.
Gastroenterology	Gastroenterologists are doctors who specialize in diseases of the digestive tract. The KanCare MCOs contract with gastroenterologists to provide these services to their members. The access standard for urban and semi-urban counties is that a gastroenterologist be available within 25 miles of the member's residence. For rural and frontier counties, a gastroenterologist should be available within 100 miles of the member's residence.
General Surgery	A general surgeon is a physician who has been educated and trained in the diagnosis and preoperative, operative, and postoperative management of patient care. The KanCare MCOs contract with general surgeons to provide these services to their members. The access standard for urban and semi-urban counties is that a general surgeon be available within 25 miles of the member's residence. For rural and frontier counties, a general surgeon should be available within 100 miles of the member's residence.
Hematology/Oncology	Hematologists are doctors who specialize in diagnosis, treatment, and management of blood disorders. The KanCare MCOs contract with hematologists to provide these services to their members. The access standard for urban and semi-urban counties is that a hematologist be available within 25 miles of the member's residence. For rural and frontier counties, a hematologist should be available within 100 miles of the member's residence.



# KanCare Managed Care Organization Network Access As of October 1, 2023

allCale	
Neonatology	Neonatologists are doctors who specialize in the treatment of newborn infants—especially premature and ill infants. The KanCare MCOs contract with neonatologists to provide these services to their members. The access standard for urban and semi-urban counties is that a neonatologist be available within 25 miles of the member's residence. For rural and frontier counties, a neonatologist should be available within 100 miles of the member's residence.
Nephrology	Nephrologists are doctors who specialize in diagnosis and management of kidney diseases. The KanCare MCOs contract with nephrologists to provide these services to their members. The access standard for urban and semi-urban counties is that a nephrologist be available within 25 miles of the member's residence. For rural and frontier counties, a nephrologist should be available within 100 miles of the member's residence.
Neurology	Neurologists are doctors who specialize in diagnosis and treatment of disorders of the nervous system. The KanCare MCOs contract with neurologists to provide these services to their members. The access standard for urban and semi-urban counties is that a neurologist be available within 25 miles of the member's residence. For rural and frontier counties, a neurologist should be available within 100 miles of the member's residence.
Neurosurgery	Neurosurgeons are doctors who specialize in brain and spinal surgery. The KanCare MCOs contract with neurosurgeons to provide these services to their members. The access standard for urban and semi-urban counties is that a neurosurgeon be available within 25 miles of the member's residence. For rural and frontier counties, a neurosurgeon should be available within 100 miles of the member's residence.
OB/GYN	An obstetrician/gynecologist (OB/GYN) is a physician who both delivers babies and treats diseases of the female reproductive organs. The KanCare MCOs contract with OB/GYNs, including specialists in maternal fetal medicine and certified nurse midwives, to provide these services to their members. The access standard for urban and semi-urban counties is that an OB/GYN be available within 15 miles of the member's residence. For rural and frontier counties, an OB/GYN should be available within 60 miles of the member's residence.
Ophthalmology	An ophthalmologist is a physician specializing in medical and surgical eye problems. Since ophthalmologists perform operations on eyes, they are both surgical and medical specialists. The KanCare MCOs contract with ophthalmologists to provide these services to their members. The access standard for urban and semi-urban counties is that an ophthalmologist be available within 25 miles of the member's residence. For rural and frontier counties, an ophthalmologist should be available within 100 miles of the member's residence.
Orthopedics	Orthopedists are doctors who specialize in disorders of the bones, ligaments, tendons and joints. The KanCare MCOs contract with orthopedists to provide these services to their members. The access standard for urban and semi-urban counties is that an orthopedist be available within 25 miles of the member's residence. For rural and frontier counties, an orthopedist should be available within 100 miles of the member's residence.
Otolaryngology	An otolaryngologist is a physician who specializes in the diagnosis and treatment of disorders of the head and neck. This specialty is more commonly known as ENT (ear, nose, and throat). The access standard for urban and semi-urban counties is that an otolaryngologist be available within 25 miles of the member's residence. For rural and frontier counties, an otolaryngologist should be available within 100 miles of the member's residence.
Physical Medicine/Rehab	Physical medicine and rehabilitation is an area of medicine that strives to restore and enhance function and quality of life to those with physical impairments or disabilities. A physician in this field, a physiatrist, specializes in restoring function to people with injuries to the muscles, bones, tissues, and nervous system (such as stroke patients). The access standard for urban and semi-urban counties is that a physiatrist be available within 25 miles of the member's residence. For rural and frontier counties, a physiatrist should be available within 100 miles of the member's residence.
Plastic & Reconstructive Surgery	A plastic surgeon specializes in the correction or restoration of form and function. Although cosmetic surgery is the most well-known type of plastic surgery, most plastic surgery is not cosmetic. Plastic surgeons deal with reconstructive surgery as well as the treatment of burns. The access standard for urban and semi-urban counties is that a plastic surgeon be available within 25 miles of the member's residence. For rural and frontier counties, a plastic surgeon should be available within 100 miles of the member's residence.



# KanCare Managed Care Organization Network Access As of October 1, 2023

	Network Access As of October 1, 2025
Podiatry	A podiatrist is a physician who specializes in the diagnosis and treatment of disorders of the foot, ankle, and lower extremities. The access standard for urban and semi-urban counties is that a podiatrist be available within 25 miles of the member's residence. For rural and frontier counties, a podiatrist should be available within 100 miles of the member's residence.
Psychiatrist	A psychiatrist is a physician who specializes in the prevention, diagnosis, and treatment of mental, addictive, and emotional disorders. The KanCare MCOs contract with psychiatrists to provide these services to their members. The access standard for urban and semi- urban counties is that a psychiatrist be available within 15 miles of the member's residence. For rural and frontier counties, a psychiatrist should be available within 60 miles of the member's residence.
Pulmonary Disease	A pulmonologist is a physician who diagnoses and treats diseases and conditions of the lungs and chest. Pulmonology often involves managing patients who need life support and mechanical ventilation. The access standard for urban and semi-urban counties is that a pulmonologist be available within 25 miles of the member's residence. For rural and frontier counties, a pulmonologist should be available within 100 miles of the member's residence.
Urology	Urology focuses on the urinary tract in males and females, and on the reproductive system in males. Urologists diagnose, treat, and manage patients with urological disorders. The organs covered by urology include the kidneys, ureters, urethra, urinary bladder, adrenal gland and the male reproductive organs. The access standard for urban and semi-urban counties is that a urologist be available within 25 miles of the member's residence. For rural and frontier counties, a urologist should be available within 100 miles of the member's residence.
Hospital	Hospitals are healthcare institutions that provide patient treatment by specialized staff and equipment. Hospitals most commonly provide overnight stays for people with serious or life threatening health problems, emergency care, and surgical care. The KanCare MCOs contract with hospitals to provide these services to their members. The access standard for both urban and rural counties is that a hospital be available within 30 miles of the member's residence.
Optometry	An optometrist is a health care professional who is licensed to provide primary eye care services. The KanCare MCOs contract with optometrists to provide these services to their members. The access standard for both urban and rural counties is that an optometrist be available within 30 minutes transport time of the member's residence. The plans have used 30 miles as a proxy for 30 minutes transport time.
Dental Primary Care	Dental primary care includes dental procedures or protocols that attempt to preserve oral hard tissues (teeth) and soft tissues (gums) in good health. Common examples of services include checkups, cleanings, fluoride treatment and sealants. The KanCare MCOs contract with dental providers, including general dentistry practitioners and pediatric dentists, to provide primary dental care services to their members. The access standard for urban and semi-urban counties is that dental primary care be available within 20 miles of the member's residence. For rural and frontier counties, dental primary care should be available within 30 miles of the member's residence.
Retail Pharmacy	Retail pharmacists are medical professionals who prepare and sell prescription drugs as directed by physicians. Pharmacists use their knowledge and training to counsel customers on the appropriate dosages as well as provide instructions concerning the safety of combining certain medications. The KanCare MCOs contract with retail pharmacies to provide these services to their members. The access standard for urban and semi-urban counties is that a retail pharmacy be available within 10 miles of the member's residence. For rural and frontier counties, a retail pharmacy should be available within 30 miles of the member's residence.
Behavioral Health	Behavioral healthcare refers to a continuum of services for individuals at risk of, or suffering from, mental, behavioral, or addictive disorders. The KanCare MCOs contract with behavioral health providers, including mental health and substance use disorder providers, to offer these services to their members. The access standard for urban and semi-urban counties is that behavioral health services be available within 30 miles of the member's residence. For densely-settled rural counties, behavioral health services should be available within 45 miles of the member's residence. For rural and frontier counties, behavioral health services should be available within 60 miles of the member's residence. The KanCare MCOs were instructed to exclude Community Mental Health Centers (CMHCs), Psychiatric Residential Treatment Facilities (PRTFs), and Regional Alcohol and Drug Assessment Centers (RADACs) when creating these maps, as all of these providers must be in network for all plans due to the nature of service they provide.