

GEO-ACCESS MAPS

For 1st Quarter, 2023

The following Geo-Access maps are generated by the KanCare Managed Care Organizations (MCOs) each quarter and illustrate the geographical coverage of providers throughout the state for specific provider types. The format for the maps has been updated to reflect changes with KanCare 2.0 and in accordance with the Medicaid and CHIP Managed Care Final Rule.

The Geographic Mapping Reports allow KDHE to evaluate the growth of the network, identify gaps in coverage, monitor MCO compliance with the KanCare Network Adequacy Standards, and provide constructive feedback to the MCOs.

The provider categories included in the maps are listed below:

- Adult Primary Care Providers (PCPs)
- Pediatric Primary Care Providers (PCPs)
- OB/GYN
- Adult Behavioral Health (non-waiver)

- Pediatric Behavioral Health (non-waiver)
- Adult Specialists
- Pediatric Specialists
- Hospital

- Pharmacy
- Dental and Vision
- Ancillary Services
- HCBS (fixed-site)

Each map identifies the specialty and—where applicable—population for the service identified. Only providers contracted for the specified service are shown, including providers in border states. Provider service locations are identified on each map as a small dot and colored circles are used to represent the radius in miles from each provider service location (for the identified urban-rural classification). The size of each circle corresponds to distance requirements identified in the network standards.

For each map, a count will display the number of unique providers and locations. In some instances, many providers practice in a single location. Providers may also have multiple practice locations.

The index below identifies the classification indicators used in the maps. For all maps, the following scale is used.







KanCare Managed Care Organization Mapped Provider Count Report Aetna Better Health

		URBAN & SEMI-URBAN		RURAL & FRONTIER		
Provider Specialty Type	# Unique Providers	# Unique Locations	Percent of Members within Access Standard	Туре	Percent of Members within Access Standard	Mean Distance from Member to Provider Type
Primary Care Physicians			20 MILES / 40	MINUTES	30 MILES / 4	5 MINUTES
Adult Primary Care Providers	2,140	739	100.0%	1.4	100.0%	3.8
Pediatric Primary Care Providers	2,627	761	100.0%	1.6	100.0%	3.9
OB/GYN			15 MILES / 30	O MINUTES	60 MILES / 9	0 MINUTES
OB/GYN	415	347	100.0%	2.6	100.0%	8.9
Behavioral Health			30 MILES / 60	O MINUTES	60 MILES / 9	0 MINUTES
Adult Behavioral Health	3,238	1,077	100.0%	1.3	100.0%	5.4
Pediatric Behavioral Health	3,781	1,095	100.0%	1.4	100.0%	5.5
Specialist ADULT SPECIALIST			30 MILES / 60	O MINUTES	90 MILES / 1.	35 MINUTES
Allergy	46	132	99.7%	4.9	100.0%	33.1
Cardiology	497	312	100.0%	2.5	100.0%	11.6
Dermatology	67	149	100.0%	3.5	100.0%	19.5
Gastroenterology	140	188	100.0%	3.0	100.0%	20.5
General Surgery	459	405	100.0%	2.5	100.0%	6.7
Hematology/Oncology	239	247	100.0%	2.7	100.0%	13.0
Nephrology	131	168	100.0%	3.7	100.0%	20.4
Neurology	318	306	100.0%	2.6	100.0%	12.2
Ophthalmology	130	146	100.0%	4.4	100.0%	25.4
Orthopedics	325	309	100.0%	2.5	100.0%	9.1
Otolaryngology	138	121	100.0%	3.8	100.0%	24.2
Physical Medicine/Rehab	95	142	100.0%	4.9	93.6%	39.0
Plastic and Reconstructive Surgery	64	163	99.9%	3.9	91.7%	45.5
Podiatry	59	83	100.0%	6.2	100.0%	21.1
Psychiatrist	448	443	100.0%	2.0	100.0%	6.7
NOTE: The standard for this specialty differs from	other specialties in the	his group.	15 MILES / 30 I	MINUTES 1	60 MILES / 90	MINUTES 1
Pulmonary Disease	192	239	100.0%	2.8	100.0%	21.5
Urology	114	150	100.0%	4.0	99.8%	22.2



KanCare Managed Care Organization Mapped Provider Count Report Aetna Better Health

			URBAN & SEMI-URBAN		RURAL & FRONTIER	
Provider Specialty Type	# Unique Providers	# Unique Locations	Percent of Members within Access Standard	Mean Distance from Member to Provider Type	Percent of Members within Access Standard	Mean Distance from Member to Provider Type
PEDIATRIC SPECIALIST			30 MILES / 60	30 MILES / 60 MINUTES 90 MILES / 135 MINUTES		
Allergy	46	134	99.7%	4.9	100.0%	38.0
Cardiology	496	313	100.0%	2.6	100.0%	11.9
Dermatology	67	149	100.0%	3.6	100.0%	19.0
Gastroenterology	140	189	100.0%	3.2	100.0%	21.6
General Surgery	460	407	100.0%	2.6	100.0%	6.9
Hematology/Oncology	238	248	100.0%	2.8	100.0%	13.3
Neonatology	47	57	100.0%	6.2	74.5%	82.3
Nephrology	131	167	100.0%	3.8	100.0%	21.3
Neurology	318	303	100.0%	2.8	100.0%	13.0
Ophthalmology	130	146	100.0%	4.3	100.0%	27.7
Orthopedics	325	308	100.0%	2.6	100.0%	9.5
Otolaryngology	137	120	100.0%	3.9	100.0%	27.6
Physical Medicine/Rehab	95	140	100.0%	4.9	89.5%	49.3
Plastic and Reconstructive Surgery	64	163	100.0%	3.9	86.8%	56.1
Podiatry	59	83	100.0%	6.3	100.0%	22.4
Psychiatrist	450	440	100.0%	2.1	100.0%	7.1
NOTE: The standard for this specialty differs from	other specialties in the	his group.	15 MILES / 30 N	MINUTES 🎓	60 MILES / 90	MINUTES 1
Pulmonary Disease	192	240	100.0%	3.0	100.0%	24.9
Urology	114	149	100.0%	4.1	99.6%	21.6
Hospital			30 MILES / 60	MINUTES	60 MILES / 9	O MINUTES
Hospital	126	130	100.0%	4.6	100.0%	8.4
Pharmacy			10 MILES / 20) MINUTES	30 MILES / 4	5 MINUTES
Pharmacy	631	628	99.9%	1.6	100.0%	4.1
Vision			30 MILES / 60	MINUTES	60 MILES / 9	0 MINUTES
Optometry	402	296	100.0%	2.0	100.0%	8.5
Dental			20 MILES / 40	MINUTES	30 MILES /4	5 MINUTES
Adult Dental Primary Care	297	218	100.0%	2.6	98.1%	9.0
Pediatric Dental Primary Care	343	243	100.0%	2.6	97.8%	8.9



KanCare Managed Care Organization Mapped Provider Count Report Aetna Better Health

			URBAN & SEI	MI-URBAN	RURAL & I	FRONTIER
Provider Specialty Type	# Unique	# Unique Locations	Percent of Members	Mean Distance from	Percent of Members	Mean Distance from
	Providers		within Access Standard	Member to Provider	within Access Standard	Member to Provider
				Type		Type
Ancillary Services			30 MILES / 60	O MINUTES	60 MILES / 90 MINUTES	
Physical Therapy	667	238	100.0%	3.1	99.6%	14.5
Occupational Therapy	225	128	100.0%	4.1	92.7%	31.2
Speech Therapy	223	108	97.6%	6.5	92.7%	36.9
X-Ray	143	148	100.0%	4.3	100.0%	7.1
Lab	161	165	100.0%	4.4	100.0%	8.0
NOTE: The standard for this specialty differs from	other specialties in t	his group.			30 MILES / 60 MINUTES 夰	
			URBAN & SEMI-URBAN		RURAL & FRONTIER	
			30 MILES / 60	MINUTES	60 MILES / 10	00 MINUTES
Provider Specialty Type	# Unique	# Unique Locations	Percent of Members	Mean Distance from	Percent of Members	Mean Distance from
	Providers	# Offique Locations	within Access Standard	Member to Specialist	within Access Standard	Member to Specialist
Adult Day Care PT 55/PS 410/PC S51	L01 & S5102					
FE Waiver Providers	152	166	100.0%	3.7	100.0%	12.7
Day Supports PT 55/PS 520/PC T202	1					
IDD Waiver Providers	131	166	100.0%	3.3	100.0%	17.0



KanCare Managed Care Organization Mapped Provider Count Report Sunflower State Health Plan

			URBAN & SEMI-URBAN		RURAL & FRONTIER	
Provider Specialty Type	# Unique Providers	# Unique Locations	Percent of Members within Access Standard	Mean Distance from Member to Provider Type	Percent of Members within Access Standard	Mean Distance from Member to Provider Type
Primary Care Physicians			20 MILES / 40	20 MILES / 40 MINUTES 30 MILES / 45 MIN		15 MINUTES
Adult Primary Care Providers	3,559	1,205	100.0%	1.4	100.0%	2.8
Pediatric Primary Care Providers	4,328	1,243	100.0%	1.4	100.0%	3.1
OB/GYN			15 MILES / 30	O MINUTES	60 MILES / 9	00 MINUTES
OB/GYN	490	297	99.9%	2.6	97.7%	15.4
Behavioral Health			30 MILES / 60	O MINUTES	60 MILES / 9	00 MINUTES
Adult Behavioral Health	2,908	1,229	100.0%	1.2	100.0%	5.4
Pediatric Behavioral Health	4,066	1,273	100.0%	1.3	100.0%	5.6
Specialist						
ADULT SPECIALIST			30 MILES / 60	O MINUTES	90 MILES / 1	35 MINUTES
Allergy	38	34	99.1%	7.4	100.0%	35.0
Cardiology	447	230	100.0%	3.3	100.0%	15.8
Dermatology	50	54	99.9%	9.2	95.6%	43.8
Gastroenterology	131	87	100.0%	5.7	96.2%	42.1
General Surgery	404	347	100.0%	3.5	100.0%	6.3
Hematology/Oncology	199	92	99.9%	5.1	100.0%	26.1
Nephrology	121	86	100.0%	6.2	100.0%	27.4
Neurology	316	229	100.0%	3.8	100.0%	17.5
Ophthalmology	139	173	100.0%	3.3	100.0%	16.4
Orthopedics	275	226	100.0%	3.4	100.0%	9.9
Otolaryngology	124	113	100.0%	5.7	100.0%	29.3
Physical Medicine/Rehab	70	79	100.0%	6.0	99.3%	30.7
Plastic and Reconstructive Surgery	49	50	91.8%	12.0	93.9%	53.8
Podiatry	65	121	100.0%	5.1	100.0%	24.4
Psychiatrist*	541	395	99.9%	2.1	99.9%	10.0
*NOTE: The standard for this specialty differs from	m other specialties in	this group.	15 MILES / 30	MINUTES	60 MILES / S	00 MINUTES
Pulmonary Disease	225	127	100.0%	5.0	100.0%	23.8
Urology	102	106	100.0%	6.7	99.7%	23.4



KanCare Managed Care Organization Mapped Provider Count Report Sunflower State Health Plan

			URBAN & SEI	MI-URBAN	RURAL & FRONTIER	
Provider Specialty Type	# Unique Providers	# Unique Locations	Percent of Members within Access Standard	Mean Distance from Member to Provider Type		Mean Distance from Member to Provider Type
PEDIATRIC SPECIALIST			30 MILES / 60 MINUTES 90 MILES / 135 MINUTES			
Allergy	40	37	99.3%	6.9	100.0%	37.6
Cardiology	448	232	100.0%	3.5	100.0%	16.8
Dermatology	50	57	99.9%	7.4	95.4%	44.9
Gastroenterology	133	87	100.0%	5.6	93.5%	47.0
General Surgery	407	347	100.0%	3.7	100.0%	6.5
Hematology/Oncology	201	93	100.0%	5.2	100.0%	27.9
Neonatology	98	29	89.2%	15.2	67.6%	95.9
Nephrology	122	87	100.0%	6.0	100.0%	26.9
Neurology	316	230	100.0%	4.0	100.0%	18.0
Ophthalmology	139	173	100.0%	3.4	100.0%	19.1
Orthopedics	277	227	100.0%	3.7	100.0%	10.0
Otolaryngology	124	113	100.0%	5.9	100.0%	31.5
Physical Medicine/Rehab	70	79	100.0%	6.0	99.2%	29.8
Plastic and Reconstructive Surgery	49	50	92.1%	11.8	90.6%	60.5
Podiatry	67	121	100.0%	5.0	100.0%	25.4
Psychiatrist*	541	398	99.9%	2.2	99.9%	10.2
*NOTE: The standard for this specialty differs fro	m other specialties in	this group.	15 MILES / 30	MINUTES	60 MILES / 9	00 MINUTES
Pulmonary Disease	227	131	100.0%	5.1	100.0%	25.8
Urology	102	106	100.0%	6.9	99.7%	23.1
Hospital			30 MILES / 60	MINUTES	60 MILES / 9	00 MINUTES
Hospital	278	332	100.0%	3.3	100.0%	5.3
Pharmacy			10 MILES / 20	MINUTES	30 MILES / 4	15 MINUTES
Pharmacy	624	614	99.8%	1.5	100.0%	4.0
Vision			30 MILES / 60	MINUTES	60 MILES / 9	00 MINUTES
Optometry	468	414	100.0%	1.8	100.0%	6.6
Dental			20 MILES / 40	MINUTES	30 MILES /4	5 MINUTES
Adult Dental Primary Care	326	259	100.0%	2.9	99.9%	8.2
Pediatric Dental Primary Care	235	153	100.0%	3.0	86.5%	19.8



KanCare Managed Care Organization Mapped Provider Count Report Sunflower State Health Plan

			URBAN & SEI	MI-URBAN	RURAL & I	FRONTIER
Provider Specialty Type	# Unique	# Unique Locations	Percent of Members	Mean Distance from	Percent of Members	Mean Distance from
	Providers		within Access Standard	Member to Provider	within Access Standard	Member to Provider
				Type		Type
Ancillary Services 30 MILES / 60 MINUTES 60 MILES / 90 M				00 MINUTES		
Physical Therapy	809	437	100.0%	2.4	100.0%	4.9
Occupational Therapy	361	282	100.0%	2.6	100.0%	8.2
Speech Therapy	283	193	100.0%	3.2	100.0%	19.3
X-Ray	201	206	100.0%	4.1	100.0%	8.2
Lab*	209	223	100.0%	4.1	100.0%	8.8
*NOTE: The standard for this specialty di	ffers from other specialties in t	this group.			30 MILES / 6	50 MINUTES

		URBAN & SEI	MI-URBAN	RURAL & FRONTIER		
		30 MILES / 60 MINUTES		60 MILES / 100 MINUTES		
Provider Specialty Type # Unique # Unique		# Unique Locations	Percent of Members	Mean Distance from	Percent of Members	Mean Distance from
	Providers	# Offique Locations	within Access Standard	Member to Specialist	within Access Standard	Member to Specialist
Adult Day Care PT 55/PS 410/PC S5	101 & S5102					
FE Waiver Providers	178	189	100.0%	2.0	100.0%	9.4
Day Supports PT 55/PS 520/PC T203	21					
IDD Waiver Providers	178	271	100.0%	2.3	100.0%	9.7



KanCare Managed Care Organization Mapped Provider Count Report United HealthCare

KanCare		Om.	URBAN & SEMI-URBAN RURAL & FRONTIER			RONTIFR	
Provider Specialty Type	# Unique	# Unique Locations	Percent of Members	Mean Distance from	Percent of Members Mean Distance from		
Trotiue: Specially Type	Providers	" omque roudions	within Access Standard		within Access Standard	Member to Provider	
				Туре		Type	
Primary Care Physicians			20 MILES / 40		30 MILES / 4	30 MILES / 45 MINUTES	
Adult Primary Care Providers	3,618	1,161	100.0%	1.0	100.0%	2.0	
Pediatric Primary Care Providers	3,842	1,164	100.0%	1.0	100.0%	2.2	
OB/GYN			15 MILES / 30	O MINUTES	60 MILES / 9	0 MINUTES	
OB/GYN	317	207	99.9%	2.6	99.7%	12.4	
Behavioral Health			30 MILES / 60	O MINUTES	60 MILES / 9	0 MINUTES	
Adult Behavioral Health	3,713	1,450	100.0%	0.9	100.0%	3.9	
Pediatric Behavioral Health	4,572	1,515	100.0%	0.9	100.0%	3.9	
Specialist							
ADULT SPECIALIST			30 MILES / 60	O MINUTES	90 MILES / 13	35 MINUTES	
Allergy	31	30	97.7%	6.8	94.7%	48.0	
Cardiology	371	209	100.0%	2.9	100.0%	10.1	
Dermatology	61	72	99.8%	5.1	99.7%	23.7	
Gastroenterology	118	88	100.0%	4.7	95.4%	42.8	
General Surgery	329	253	100.0%	2.5	100.0%	6.4	
Hematology/Oncology	200	106	100.0%	3.5	100.0%	18.0	
Nephrology	79	65	99.5%	5.4	99.7%	24.7	
Neurology	230	128	100.0%	3.5	100.0%	15.3	
Ophthalmology	67	86	100.0%	3.5	100.0%	20.1	
Orthopedics	220	163	100.0%	2.9	100.0%	9.8	
Otolaryngology	110	84	100.0%	4.2	100.0%	19.6	
Physical Medicine/Rehab	74	95	100.0%	5.1	99.0%	29.7	
Plastic and Reconstructive Surgery	47	56	97.4%	7.9	92.8%	54.1	
Podiatry	52	77	100.0%	4.3	100.0%	17.9	
Psychiatrist	501	446	100.0%	1.6	100.0%	5.9	
NOTE: The standard for this specialty differs from	other specialties in the	nis group.	15 MILES / 30 I	MINUTES 1	60 MILES / 90	MINUTES 1	
Pulmonary Disease	143	98	100.0%	4.1	100.0%	24.2	
Urology	102	96	100.0%	3.6	99.6%	13.0	



KanCare Managed Care Organization Mapped Provider Count Report *United HealthCare*

			URBAN & SEMI-URBAN		RURAL & FRONTIER	
Provider Specialty Type	# Unique Providers	# Unique Locations	Percent of Members within Access Standard	Mean Distance from Member to Provider Type	Percent of Members within Access Standard	Mean Distance from Member to Provider Type
PEDIATRIC SPECIALIST			30 MILES / 60 MINUTES 90 MILES / 135 MINUTES			
Allergy	31	29	98.2%	6.7	92.5%	54.1
Cardiology	368	206	100.0%	2.9	100.0%	10.0
Dermatology	60	71	99.9%	4.9	99.7%	22.3
Gastroenterology	117	87	100.0%	4.6	93.7%	49.0
General Surgery	328	252	100.0%	2.6	100.0%	6.5
Hematology/Oncology	199	105	100.0%	3.7	100.0%	17.1
Neonatology	61	29	97.8%	8.0	68.4%	87.4
Nephrology	76	63	99.6%	5.1	99.7%	25.0
Neurology	232	128	100.0%	3.7	100.0%	15.8
Ophthalmology	126	141	100.0%	2.9	100.0%	19.2
Orthopedics	219	162	100.0%	3.1	100.0%	9.6
Otolaryngology	110	83	100.0%	4.2	100.0%	22.8
Physical Medicine/Rehab	74	94	100.0%	4.9	99.2%	30.7
Plastic and Reconstructive Surgery	47	56	97.9%	7.4	90.7%	60.0
Podiatry	52	77	100.0%	4.2	100.0%	16.8
Psychiatrist	501	446	100.0%	1.7	100.0%	6.0
NOTE: The standard for this specialty differs from	other specialties in t	his group.	15 MILES / 30 I	MINUTES 春	60 MILES / 90	MINUTES 1
Pulmonary Disease	142	97	100.0%	4.1	100.0%	24.3
Urology	101	95	100.0%	3.6	99.7%	12.9
Hospital			30 MILES / 60	O MINUTES	60 MILES / 9	O MINUTES
Hospital	225	211	100.0%	2.8	100.0%	4.7
Pharmacy			10 MILES / 20	O MINUTES	30 MILES / 4	5 MINUTES
Pharmacy	689	658	99.9%	1.2	100.0%	3.1
Vision			30 MILES / 60	O MINUTES	60 MILES / 9	0 MINUTES
Optometry	480	495	100.0%	1.3	100.0%	4.8
Dental			20 MILES / 40	O MINUTES	30 MILES /4	5 MINUTES
Adult Dental Primary Care	298	188	100.0%	2.2	97.5%	8.7
Pediatric Dental Primary Care	346	211	100.0%	2.2	97.9%	8.3



IDD Waiver Providers

KanCare Managed Care Organization Mapped Provider Count Report United HealthCare

			URBAN & SE	MI-URBAN	RURAL &	FRONTIER
Provider Specialty Type	# Unique	# Unique Locations	Percent of Members	Mean Distance from	Percent of Members	Mean Distance from
	Providers		within Access Standard	Member to Specialist	within Access Standard	Member to Specialist
Ancillary Services			30 MILES / 60	30 MILES / 60 MINUTES 60 MILES / 90 MINUTES		
Physical Therapy	798	475	100.0%	1.7	100.0%	4.0
Occupational Therapy	355	356	100.0%	1.9	100.0%	4.4
Speech Therapy	336	317	100.0%	2.2	100.0%	4.6
X-Ray	307	269	100.0%	2.5	100.0%	4.6
Lab	278	247	100.0%	2.7	100.0%	4.7
NOTE: The standard for this specialty diffe	ers from other specialties in th	nis group.			30 MILES / 60 MINUTES 🅂	
			URBAN & SE	MI-URBAN	RURAL & I	FRONTIER
			30 MILES / 60	O MINUTES	60 MILES / 1	00 MINUTES
Provider Specialty Type	# Unique	# Unique Locations	Percent of Members	Mean Distance from	Percent of Members	Mean Distance from
	Providers	# Unique Locations	within Access Standard	Member to Specialist	within Access Standard	Member to Specialist
Adult Day Care PT 55/PS 410/F	PC S5101 & S5102					
FE Waiver Providers	140	149	100.0%	2.3	100.0%	10.5
Day Supports PT 55/PS 520/PC	T2021		•			

100.0%

100.0%

1.7

5.9

290

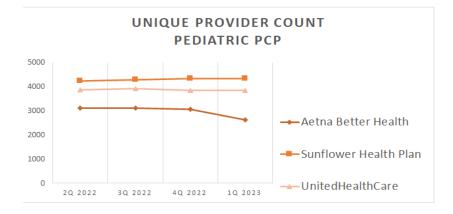
162



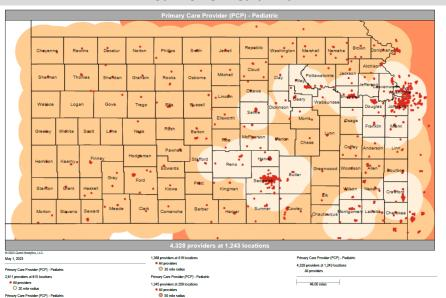
Primary Care Providers (PCP)

Quarterly Unique Provider Count

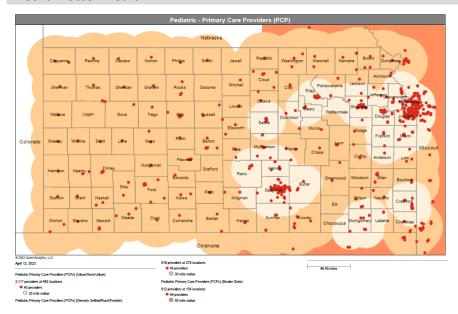
	2Q 2022	3Q 2022	4Q 2022	1Q 202
Aetna Better Health	3121	3119	3075	2627
Sunflower Health Plan	4243	4277	4347	4328
UnitedHealthCare	3864	3926	3854	3842

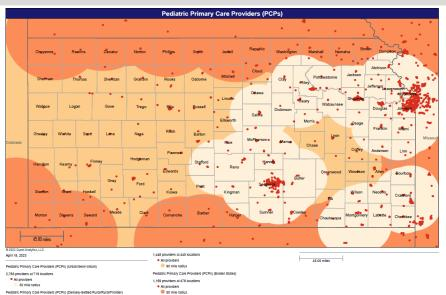


Sunflower Health Plan



Aetna Better Health

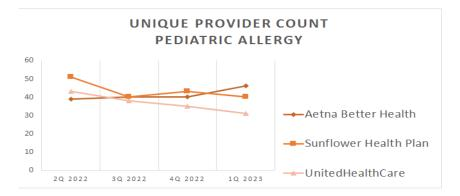




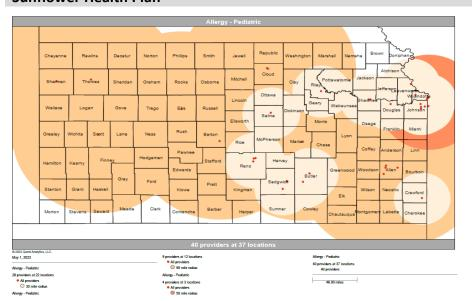
Allergy

Quarterly Unique Provider Count

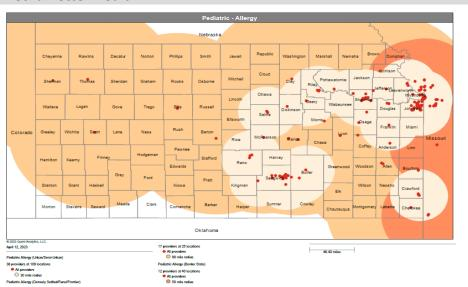
	2Q 2022	3Q 2022	4Q 2022	1Q 2023
Aetna Better Health	39	40	40	46
Sunflower Health Plan	51	40	43	40
UnitedHealthCare	43	38	35	31

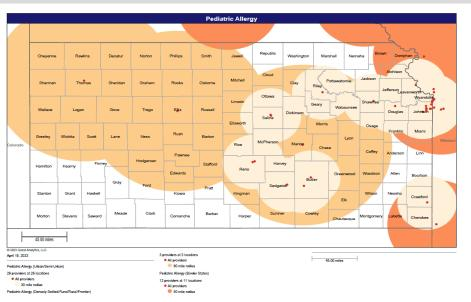


Sunflower Health Plan



Aetna Better Health

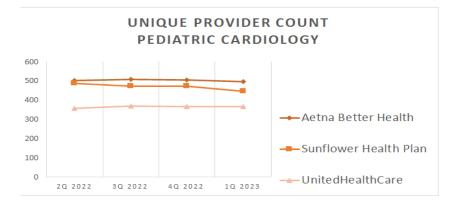




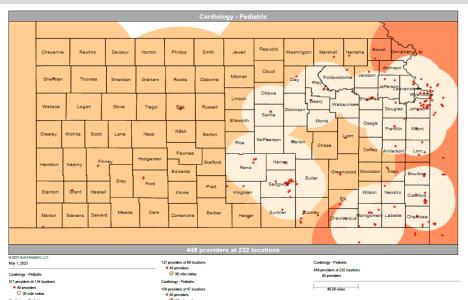
Cardiology

Quarterly Unique Provider County

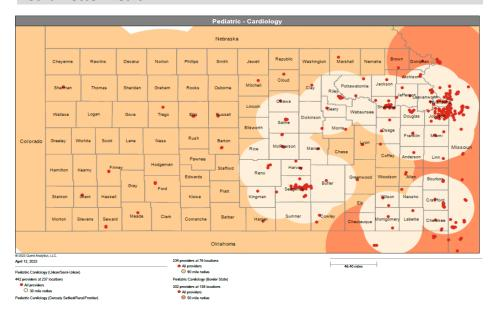
	2Q 2022	3Q 2022	4Q 2022	1Q 2023
Aetna Better Health	503	509	505	496
Sunflower Health Plan	488	473	473	448
UnitedHealthCare	359	371	366	368

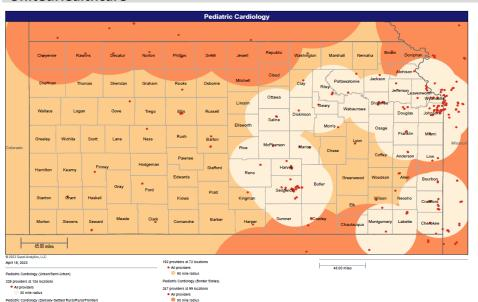


Sunflower Health Plan



Aetna Better Health



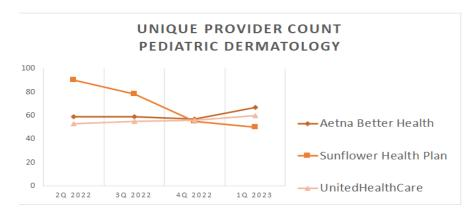




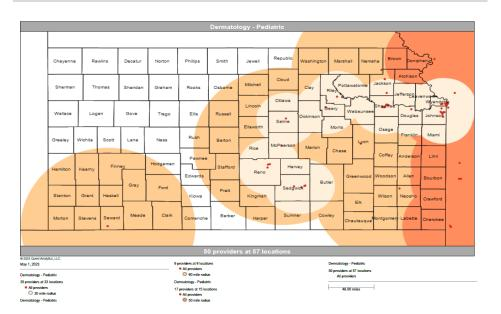
Dermatology

Quarterly Unique Provider Count

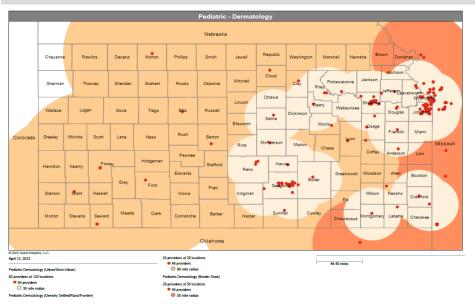
	2Q 2022	3Q 2022	4Q 2022	1Q 2023
Aetna Better Health	59	59	57	67
Sunflower Health Plan	90	78	55	50
UnitedHealthCare	53	55	56	60

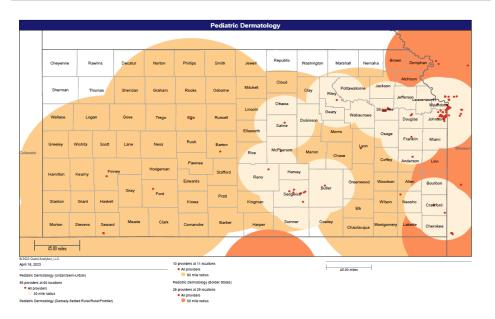


Sunflower Health Plan



Aetna Better Health

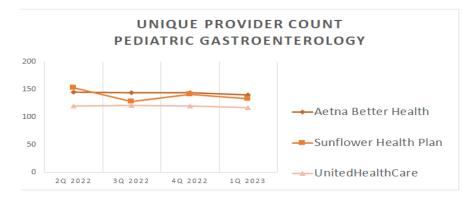




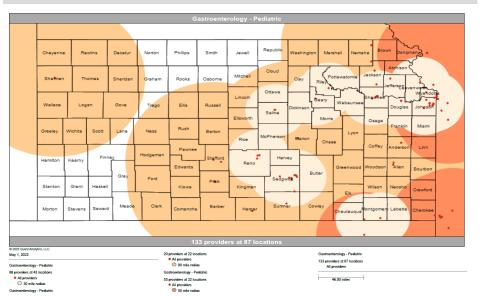
Gastroenterology

Quarterly Unique Provider Count

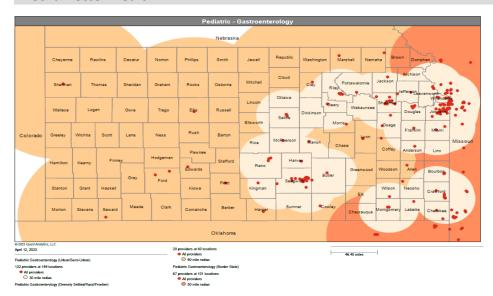
	2Q 2022	3Q 2022	4Q 2022	1Q 2023
Aetna Better Health	145	144	144	140
Sunflower Health Plan	153	128	141	133
UnitedHealthCare	120	121	120	117

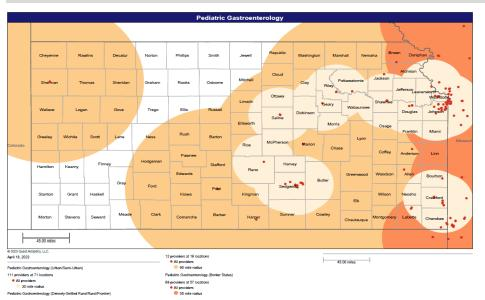


Sunflower Health Plan



Aetna Better Health

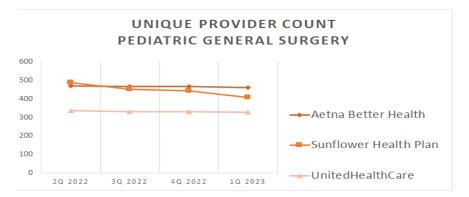




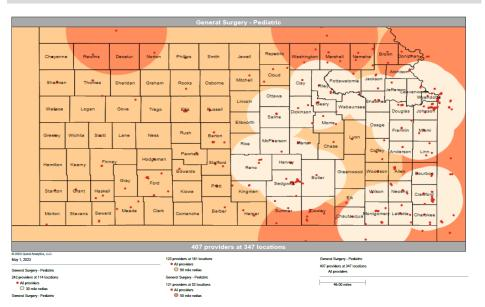
General Surgery

Quarterly Unique Provider Count

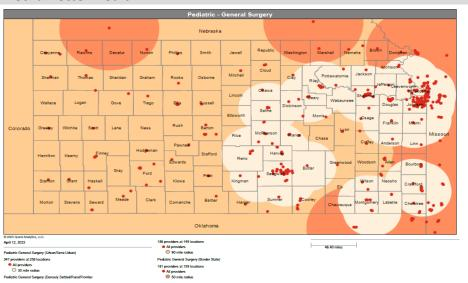
2Q 2022 3Q 2022 4Q 2022 10 2023 466 460 **Aetna Better Health** 468 465 407 **Sunflower Health Plan** 486 452 443 UnitedHealthCare 335 329 330 328

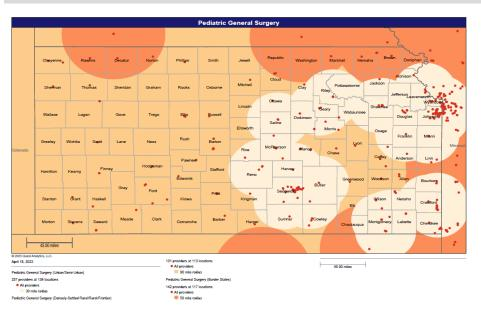


Sunflower Health Plan



Aetna Better Health

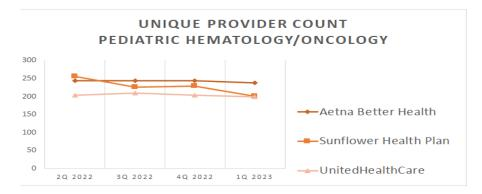




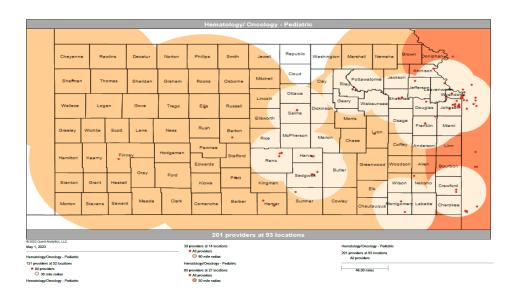
Hematology/Oncology

Quarterly Unique Provider Count

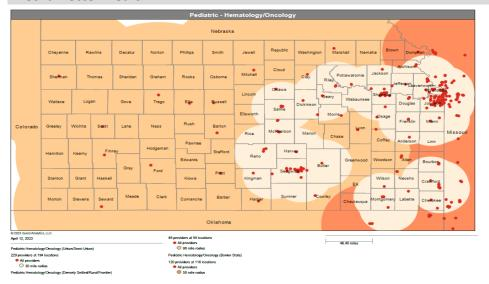
2Q 2022 3Q 2022 4Q 2022 1Q 2023 **Aetna Better Health** 243 244 244 238 **Sunflower Health Plan** 256 225 228 201 UnitedHealthCare 203 204 209 199

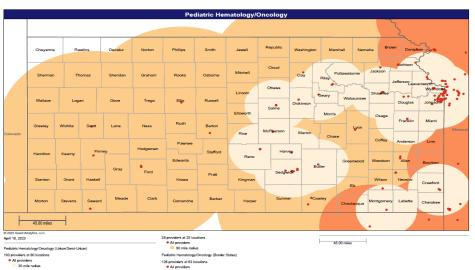


Sunflower Health Plan



Aetna Better Health

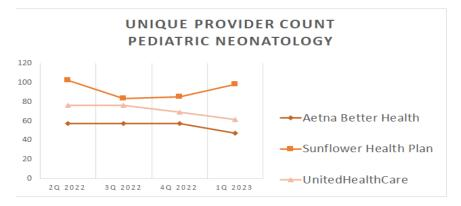




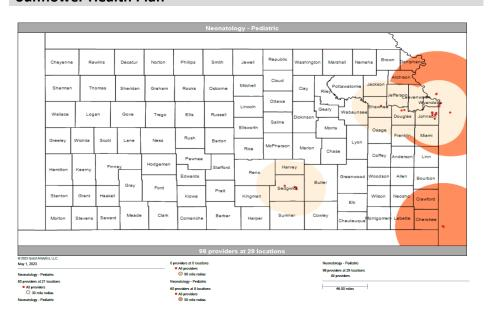
Neonatology

Quarterly Unique Provider Count

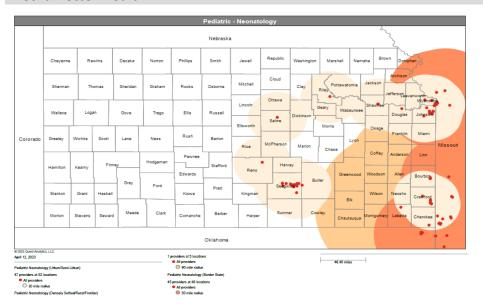
2Q 2022	3Q 2022	4Q 2022	1Q 2023
57	57	57	47
102	83	85	98
76	76	69	61
	57 102	57 57 102 83	102 83 85

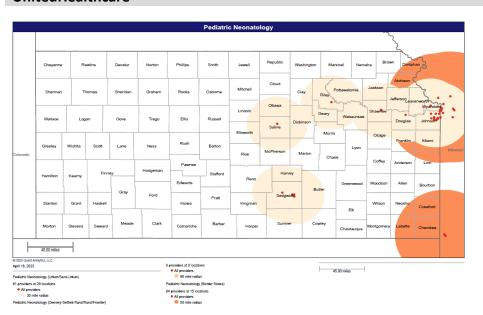


Sunflower Health Plan



Aetna Better Health

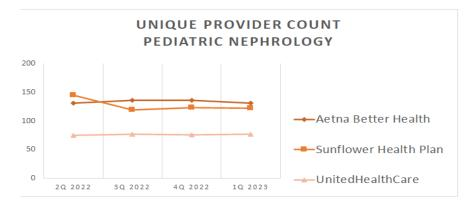




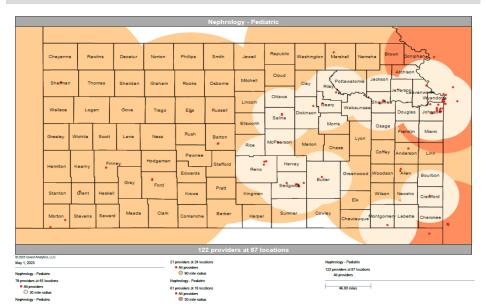
Nephrology

Quarterly Unique Provider Count

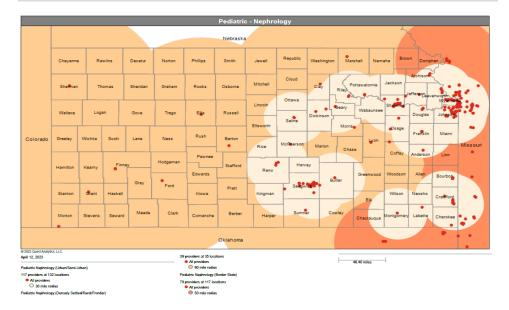
2Q 2022 3Q 2022 4Q 2022 1Q 2023 **Aetna Better Health** 131 136 136 131 **Sunflower Health Plan** 123 122 145 119 **75** UnitedHealthCare 76 76

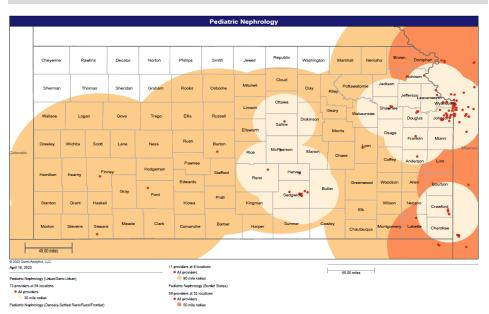


Sunflower Health Plan



Aetna Better Health

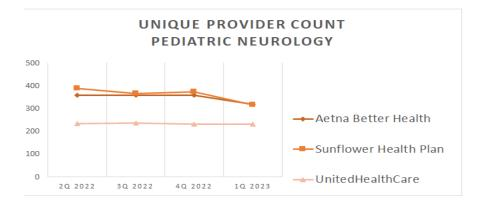




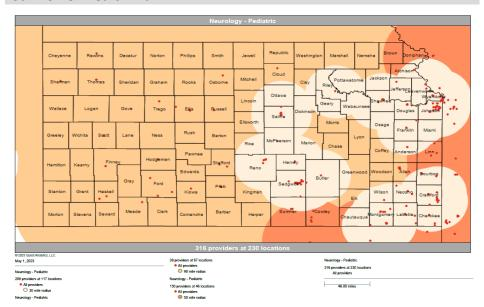
Neurology

Quarterly Unique Provider Count

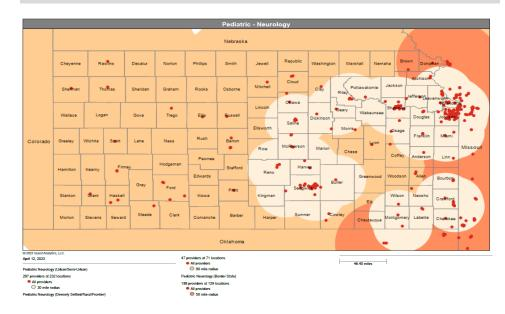
2Q 2022 3Q 2022 4Q 2022 1Q 2023 **Aetna Better Health** 359 358 359 318 **Sunflower Health Plan** 389 366 374 316 UnitedHealthCare 235 236 231 232

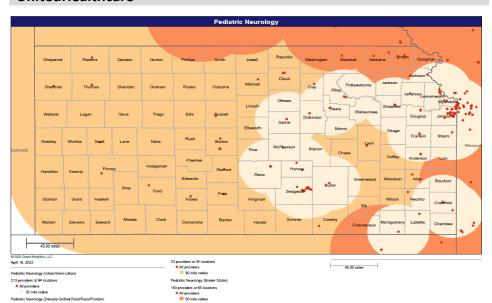


Sunflower Health Plan



Aetna Better Health

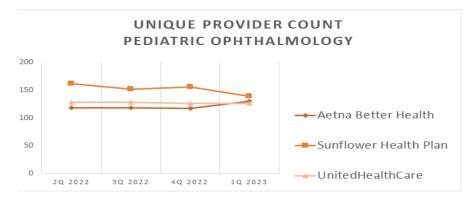




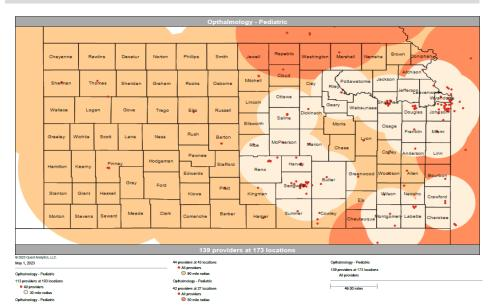
Ophthalmology

Quarterly Unique Provider Count

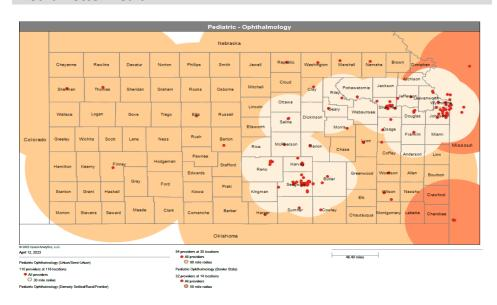
2Q 2022 3Q 2022 1Q 2023 4Q 2022 **Aetna Better Health** 118 118 117 130 **Sunflower Health Plan** 161 151 155 139 UnitedHealthCare 128 128 126 126

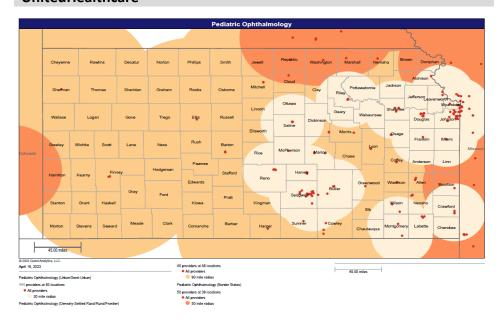


Sunflower Health Plan



Aetna Better Health



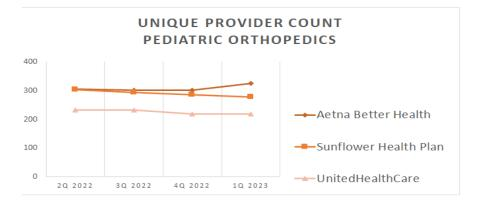




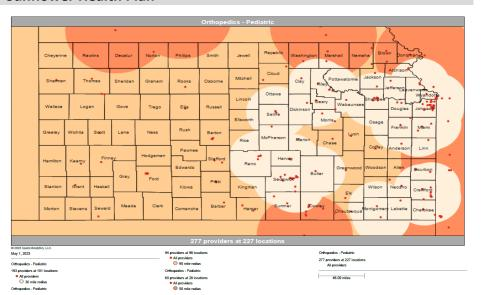
Orthopedics

Quarterly Unique Provider Count

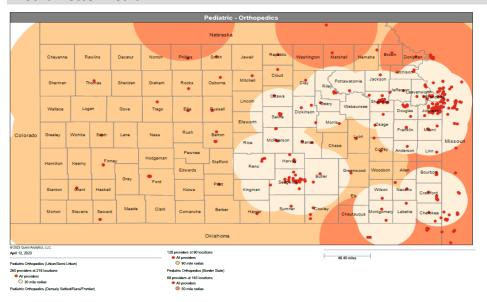
	2Q 2022	3Q 2022	4Q 2022	1Q 2023
Aetna Better Health	305	302	302	325
Sunflower Health Plan	304	293	286	277
UnitedHealthCare	233	233	219	219

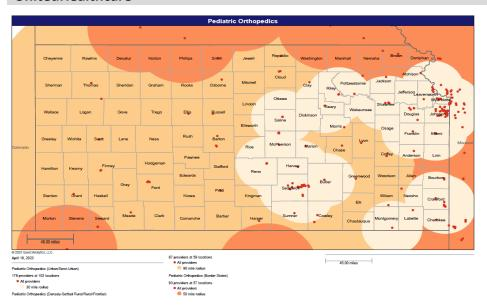


Sunflower Health Plan



Aetna Better Health

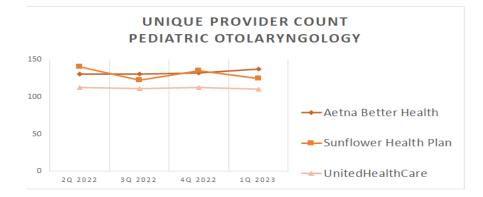




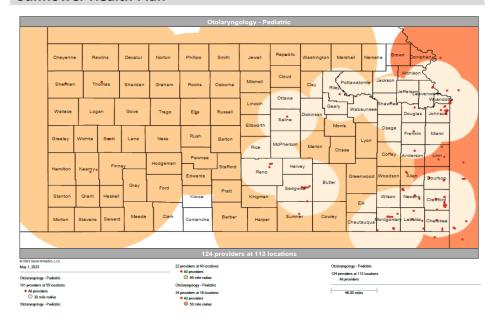
Otolaryngology

Quarterly Unique Provider Count

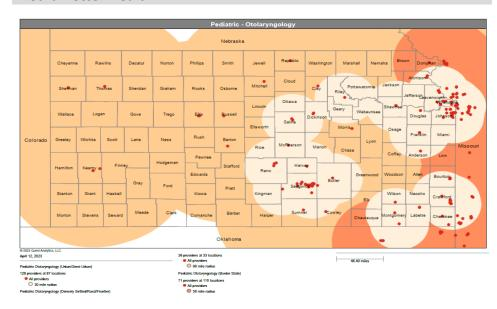
	2Q 2022	3Q 2022	4Q 2022	1Q 2023
Aetna Better Health	130	130	132	137
Sunflower Health Plan	140	122	135	124
UnitedHealthCare	112	111	112	110

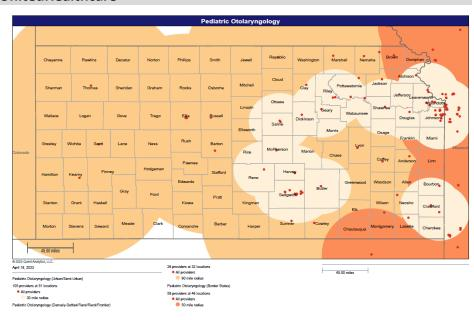


Sunflower Health Plan



Aetna Better Health

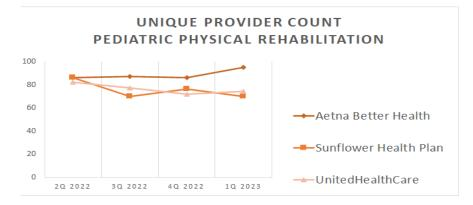




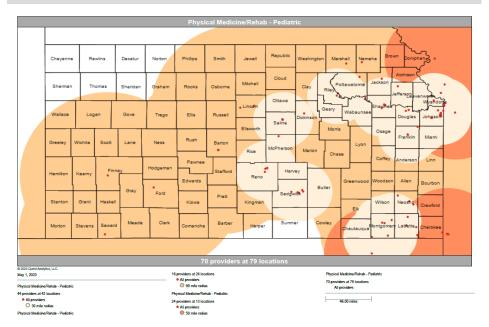
Physical Medicine/Rehab

Quarterly Unique Provider Count

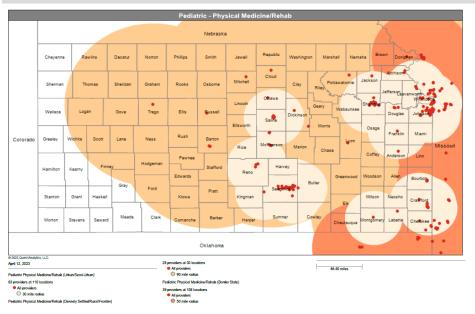
	2Q 2022	3Q 2022	4Q 2022	1Q 2023
Aetna Better Health	86	87	86	95
Sunflower Health Plan	86	70	76	70
UnitedHealthCare	82	77	72	74

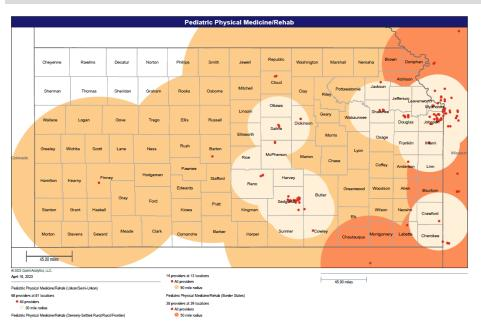


Sunflower Health Plan



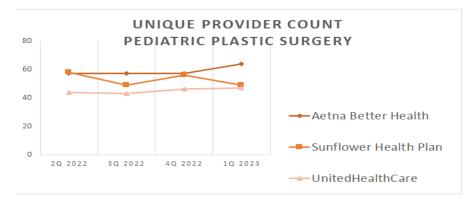
Aetna Better Health



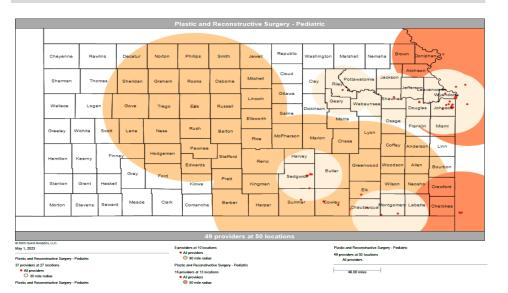


Plastic & Reconstructive Surgery Quarterly Unique Provider Count

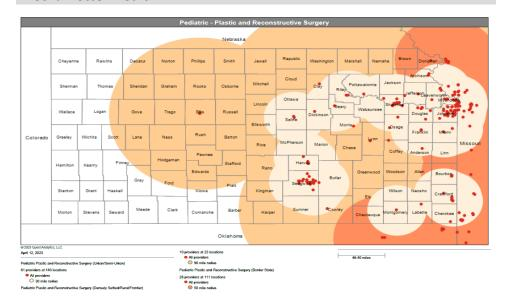
	2Q 2022	3Q 2022	4Q 2022	1Q 2023
Aetna Better Health	57	57	57	64
Sunflower Health Plan	58	49	56	49
UnitedHealthCare	44	43	46	47

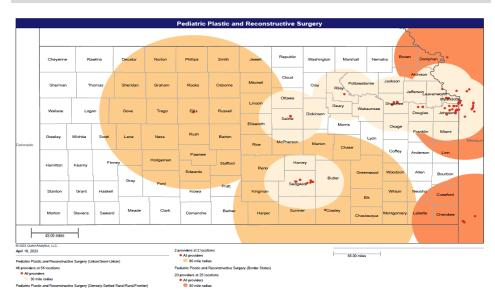


Sunflower Health Plan



Aetna Better Health

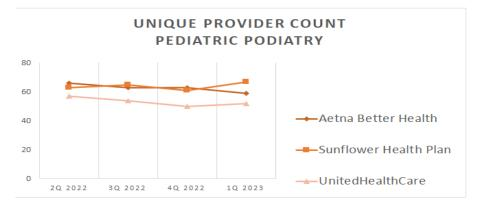




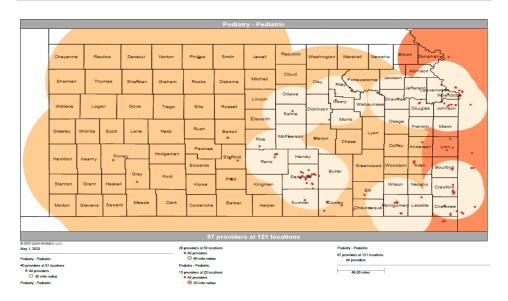
Podiatry

Quarterly Unique Provider Count

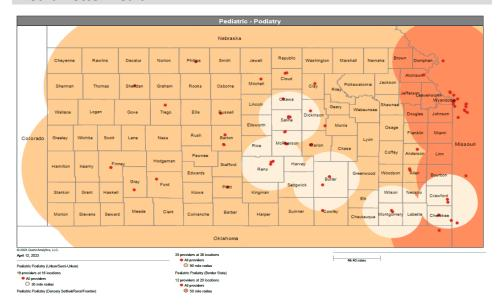
	2Q 2022	3Q 2022	4Q 2022	1Q 2023
Aetna Better Health	66	63	63	59
Sunflower Health Plan	63	65	61	67
UnitedHealthCare	57	54	50	52

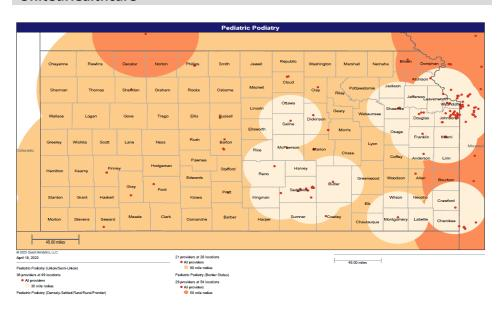


Sunflower Health Plan



Aetna Better Health



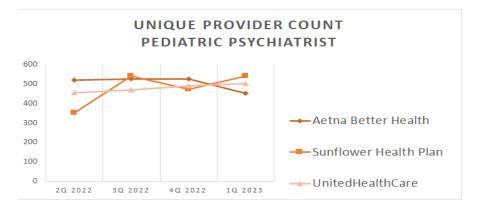




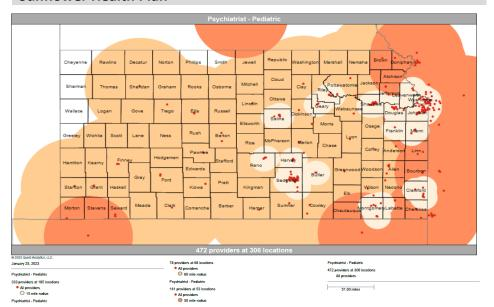
Psychiatrist

Quarterly Unique Provider Count

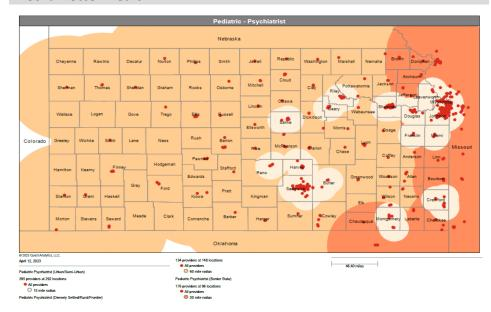
2Q 2022 3Q 2022 4Q 2022 1Q 2023 450 **Aetna Better Health** 520 526 524 **Sunflower Health Plan** 352 541 472 541 UnitedHealthCare 454 469 489 501

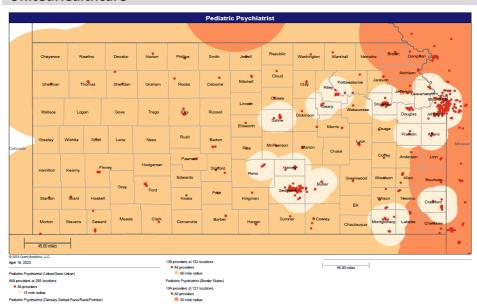


Sunflower Health Plan



Aetna Better Health

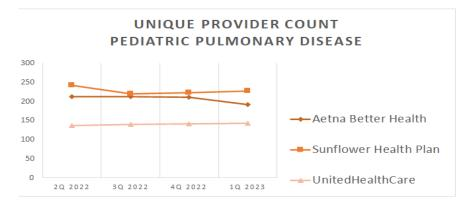




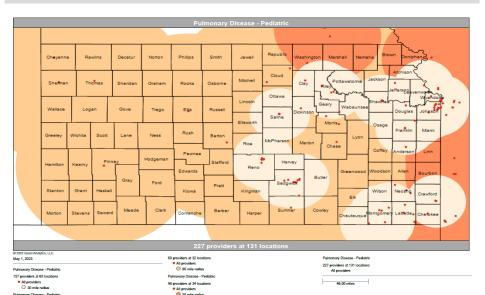


Pulmonary Disease Quarterly Unique Provider Count

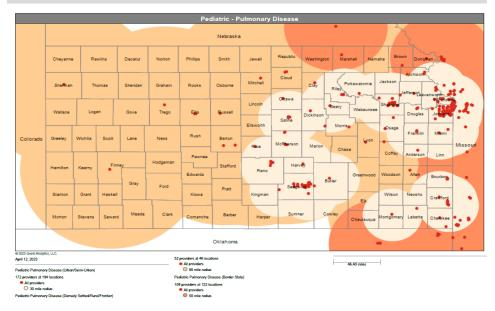
2Q 2022 3Q 2022 4Q 2022 1Q 2023 **Aetna Better Health** 212 212 210 192 **Sunflower Health Plan** 241 220 222 227 UnitedHealthCare 136 140 141 142

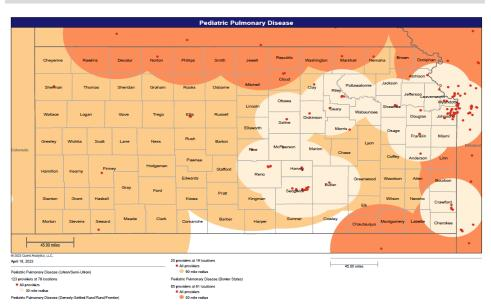


Sunflower Health Plan



Aetna Better Health

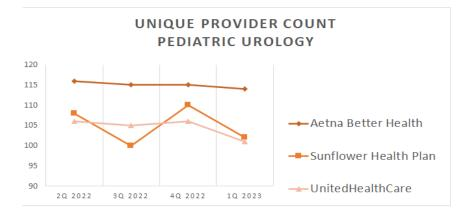




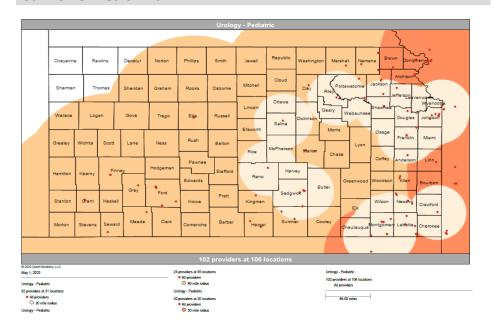
Urology

Quarterly Unique Provider Count

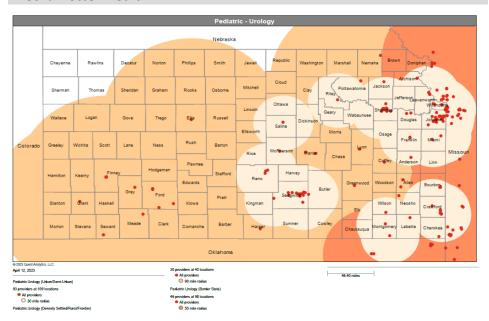
	2Q 2022	3Q 2022	4Q 2022	1Q 2023
Aetna Better Health	116	115	115	114
Sunflower Health Plan	108	100	110	102
UnitedHealthCare	106	105	106	101

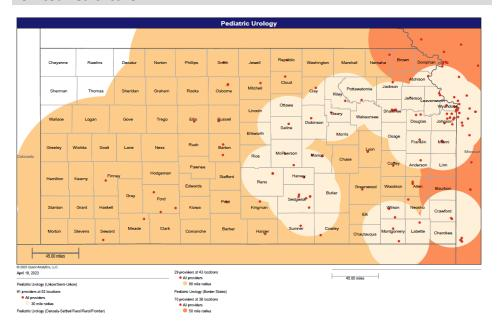


Sunflower Health Plan



Aetna Better Health

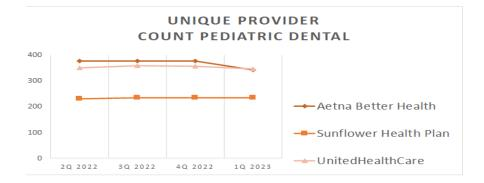




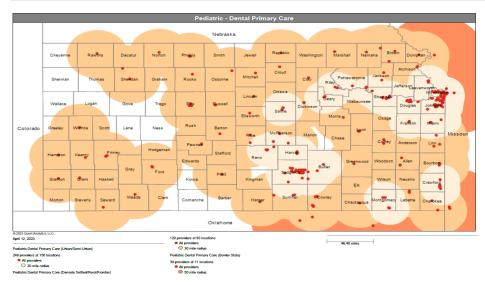
Dental Primary Care

Quarterly Unique Provider Count

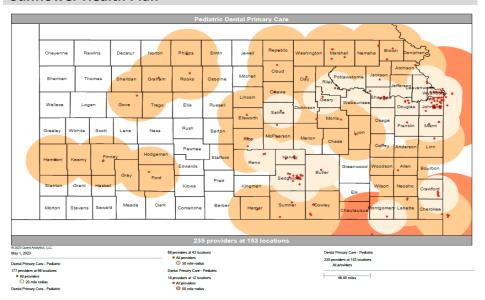
	2Q 2022	3Q 2022	4Q 2022	1Q 2023
Aetna Better Health	376	377	377	343
Sunflower Health Plan	230	234	234	235
UnitedHealthCare	350	358	357	346

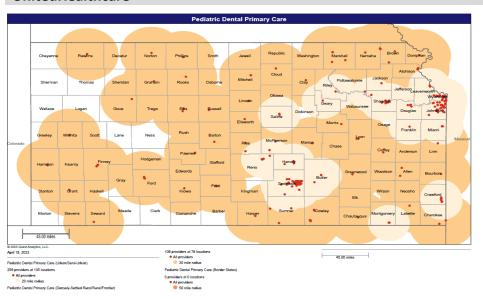


Aetna Better Health



Sunflower Health Plan





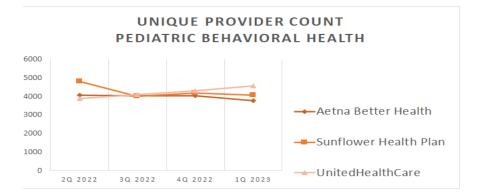


Behavioral Health

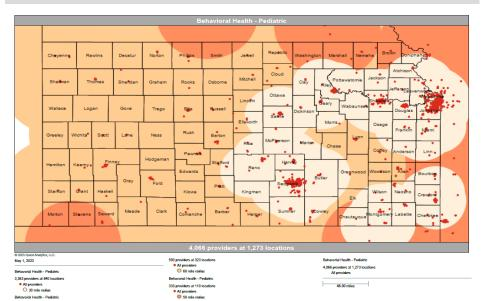
Behavioral Health

Quarterly Unique Provider Count

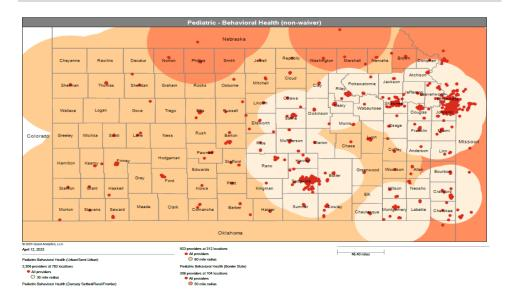
2Q 2022 3Q 2022 4Q 2022 1Q 2023 **Aetna Better Health** 4067 4034 4026 3781 **Sunflower Health Plan** 3992 4185 4066 4811 UnitedHealthCare 3888 4084 4299 4572

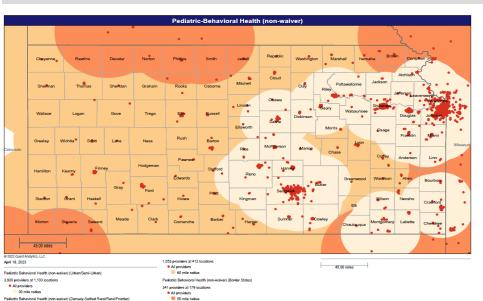


Sunflower Health Plan



Aetna Better Health







KanCare Managed Care Organization Network Access As of April 1, 2023 Description of Provider Types and Specialties

Provider Type/Specialty	Description
Primary Care Provider (PCP)	All KanCare members will select or be assigned to a PCP. The KanCare MCOs contract with PCPs to provide, to their members, primary care services including: Basic diagnosis and treatment of common illnesses and medical conditions Counseling and education on safe health behaviors, self-care skills, treatment options, and preventive services Referrals to specialists for treatment and management of more complex conditions Family practitioners, general practitioners, internists, pediatricians, OB/GYNs, and other types of providers contracted to fulfill this purpose, may function as PCPs. In addition, physician assistants and nurse practitioners supporting the types of physicians listed above may function as PCPs. The access standard for urban and semi-urban counties is that a PCP be available within 20 miles of the member's residence.
Allergy	Allergists are doctors who specialize in diagnosis, treatment and management of allergies, asthma and immunologic disorders. The KanCare MCOs contract with allergists to provide these services to their members. The access standard for urban and semi-urban counties is that an allergist be available within 25 miles of the member's residence. For rural and frontier counties, an allergist should be available within 100 miles of the member's residence.
Cardiology	Cardiologists are doctors who specialize in diagnosing and treating diseases or conditions of the heart and blood vessels—the cardiovascular system. The KanCare MCOs contract with cardiologists and cardiovascular surgeons to provide these services to their members. The access standard for urban and semi-urban counties is that a cardiologist be available within 25 miles of the member's residence. For rural and frontier counties, a cardiologist should be available within 100 miles of the member's residence.
Dermatology	Dermatologists are doctors who specialize in diagnosis, treatment, and prevention of skin diseases or skin cancers. The KanCare MCOs contract with dermatologists to provide these services to their members. The access standard for urban and semi-urban counties is that a dermatologist be available within 25 miles of the member's residence. For rural and frontier counties, a dermatologist should be available within 100 miles of the member's residence.
Internal Medicine	Physicians specializing in internal medicine, internists, deal with the prevention, diagnosis, and treatment of adult diseases. The access standard for urban and semi-urban counties is that an internist be available within 25 miles of the member's residence. For rural and frontier counties, an internist should be available within 100 miles of the member's residence.
Gastroenterology	Gastroenterologists are doctors who specialize in diseases of the digestive tract. The KanCare MCOs contract with gastroenterologists to provide these services to their members. The access standard for urban and semi-urban counties is that a gastroenterologist be available within 25 miles of the member's residence. For rural and frontier counties, a gastroenterologist should be available within 100 miles of the member's residence.
General Surgery	A general surgeon is a physician who has been educated and trained in the diagnosis and preoperative, operative, and postoperative management of patient care. The KanCare MCOs contract with general surgeons to provide these services to their members. The access standard for urban and semi-urban counties is that a general surgeon be available within 25 miles of the member's residence. For rural and frontier counties, a general surgeon should be available within 100 miles of the member's residence.
Hematology/Oncology	Hematologists are doctors who specialize in diagnosis, treatment, and management of blood disorders. The KanCare MCOs contract with hematologists to provide these services to their members. The access standard for urban and semi-urban counties is that a hematologist be available within 25 miles of the member's residence. For rural and frontier counties, a hematologist should be available within 100 miles of the member's residence.



	11011101117100000710 01710111 2) 2020
Neonatology	Neonatologists are doctors who specialize in the treatment of newborn infants—especially premature and ill infants. The KanCare MCOs contract with neonatologists to provide these services to their members. The access standard for urban and semi-urban counties is that a neonatologist be available within 25 miles of the member's residence. For rural and frontier counties, a neonatologist should be available within 100 miles of the member's residence.
Nephrology	Nephrologists are doctors who specialize in diagnosis and management of kidney diseases. The KanCare MCOs contract with nephrologists to provide these services to their members. The access standard for urban and semi-urban counties is that a nephrologist be available within 25 miles of the member's residence. For rural and frontier counties, a nephrologist should be available within 100 miles of the member's residence.
Neurology	Neurologists are doctors who specialize in diagnosis and treatment of disorders of the nervous system. The KanCare MCOs contract with neurologists to provide these services to their members. The access standard for urban and semi-urban counties is that a neurologist be available within 25 miles of the member's residence. For rural and frontier counties, a neurologist should be available within 100 miles of the member's residence.
Neurosurgery	Neurosurgeons are doctors who specialize in brain and spinal surgery. The KanCare MCOs contract with neurosurgeons to provide these services to their members. The access standard for urban and semi-urban counties is that a neurosurgeon be available within 25 miles of the member's residence. For rural and frontier counties, a neurosurgeon should be available within 100 miles of the member's residence.
OB/GYN	An obstetrician/gynecologist (OB/GYN) is a physician who both delivers babies and treats diseases of the female reproductive organs. The KanCare MCOs contract with OB/GYNs, including specialists in maternal fetal medicine and certified nurse midwives, to provide these services to their members. The access standard for urban and semi-urban counties is that an OB/GYN be available within 15 miles of the member's residence. For rural and frontier counties, an OB/GYN should be available within 60 miles of the member's residence.
Ophthalmology	An ophthalmologist is a physician specializing in medical and surgical eye problems. Since ophthalmologists perform operations on eyes, they are both surgical and medical specialists. The KanCare MCOs contract with ophthalmologists to provide these services to their members. The access standard for urban and semi-urban counties is that an ophthalmologist be available within 25 miles of the member's residence. For rural and frontier counties, an ophthalmologist should be available within 100 miles of the member's residence.
Orthopedics	Orthopedists are doctors who specialize in disorders of the bones, ligaments, tendons and joints. The KanCare MCOs contract with orthopedists to provide these services to their members. The access standard for urban and semi-urban counties is that an orthopedist be available within 25 miles of the member's residence. For rural and frontier counties, an orthopedist should be available within 100 miles of the member's residence.
Otolaryngology	An otolaryngologist is a physician who specializes in the diagnosis and treatment of disorders of the head and neck. This specialty is more commonly known as ENT (ear, nose, and throat). The access standard for urban and semi-urban counties is that an otolaryngologist be available within 25 miles of the member's residence. For rural and frontier counties, an otolaryngologist should be available within 100 miles of the member's residence.
Physical Medicine/Rehab	Physical medicine and rehabilitation is an area of medicine that strives to restore and enhance function and quality of life to those with physical impairments or disabilities. A physician in this field, a physiatrist, specializes in restoring function to people with injuries to the muscles, bones, tissues, and nervous system (such as stroke patients). The access standard for urban and semi-urban counties is that a physiatrist be available within 25 miles of the member's residence. For rural and frontier counties, a physiatrist should be available within 100 miles of the member's residence.
Plastic & Reconstructive Surgery	A plastic surgeon specializes in the correction or restoration of form and function. Although cosmetic surgery is the most well-known type of plastic surgery, most plastic surgery is not cosmetic. Plastic surgeons deal with reconstructive surgery as well as the treatment of burns. The access standard for urban and semi-urban counties is that a plastic surgeon be available within 25 miles of the member's residence. For rural and frontier counties, a plastic surgeon should be available within 100 miles of the member's residence.



Podiatry	A podiatrist is a physician who specializes in the diagnosis and treatment of disorders of the foot, ankle, and lower extremities. The access standard for urban and semi-urban counties is that a podiatrist be available within 25 miles of the member's residence. For rural and frontier counties, a podiatrist should be available within 100 miles of the member's residence.
Psychiatrist	A psychiatrist is a physician who specializes in the prevention, diagnosis, and treatment of mental, addictive, and emotional disorders. The KanCare MCOs contract with psychiatrists to provide these services to their members. The access standard for urban and semi-urban counties is that a psychiatrist be available within 15 miles of the member's residence. For rural and frontier counties, a psychiatrist should be available within 60 miles of the member's residence.
Pulmonary Disease	A pulmonologist is a physician who diagnoses and treats diseases and conditions of the lungs and chest. Pulmonology often involves managing patients who need life support and mechanical ventilation. The access standard for urban and semi-urban counties is that a pulmonologist be available within 25 miles of the member's residence. For rural and frontier counties, a pulmonologist should be available within 100 miles of the member's residence.
Urology	Urology focuses on the urinary tract in males and females, and on the reproductive system in males. Urologists diagnose, treat, and manage patients with urological disorders. The organs covered by urology include the kidneys, ureters, urethra, urinary bladder, adrenal gland and the male reproductive organs. The access standard for urban and semi-urban counties is that a urologist be available within 25 miles of the member's residence. For rural and frontier counties, a urologist should be available within 100 miles of the member's residence.
Hospital	Hospitals are healthcare institutions that provide patient treatment by specialized staff and equipment. Hospitals most commonly provide overnight stays for people with serious or life threatening health problems, emergency care, and surgical care. The KanCare MCOs contract with hospitals to provide these services to their members. The access standard for both urban and rural counties is that a hospital be available within 30 miles of the member's residence.
Optometry	An optometrist is a health care professional who is licensed to provide primary eye care services. The KanCare MCOs contract with optometrists to provide these services to their members. The access standard for both urban and rural counties is that an optometrist be available within 30 minutes transport time of the member's residence. The plans have used 30 miles as a proxy for 30 minutes transport time.
Dental Primary Care	Dental primary care includes dental procedures or protocols that attempt to preserve oral hard tissues (teeth) and soft tissues (gums) in good health. Common examples of services include checkups, cleanings, fluoride treatment and sealants. The KanCare MCOs contract with dental providers, including general dentistry practitioners and pediatric dentists, to provide primary dental care services to their members. The access standard for urban and semi-urban counties is that dental primary care be available within 20 miles of the member's residence. For rural and frontier counties, dental primary care should be available within 30 miles of the member's residence.
Retail Pharmacy	Retail pharmacists are medical professionals who prepare and sell prescription drugs as directed by physicians. Pharmacists use their knowledge and training to counsel customers on the appropriate dosages as well as provide instructions concerning the safety of combining certain medications. The KanCare MCOs contract with retail pharmacies to provide these services to their members. The access standard for urban and semi-urban counties is that a retail pharmacy be available within 10 miles of the member's residence. For rural and frontier counties, a retail pharmacy should be available within 30 miles of the member's residence.
Behavioral Health	Behavioral healthcare refers to a continuum of services for individuals at risk of, or suffering from, mental, behavioral, or addictive disorders. The KanCare MCOs contract with behavioral health providers, including mental health and substance use disorder providers, to offer these services to their members. The access standard for urban and semi-urban counties is that behavioral health services be available within 30 miles of the member's residence. For densely-settled rural counties, behavioral health services should be available within 45 miles of the member's residence. For rural and frontier counties, behavioral health services should be available within 60 miles of the member's residence. The KanCare MCOs were instructed to exclude Community Mental Health Centers (CMHCs), Psychiatric Residential Treatment Facilities (PRTFs), and Regional Alcohol and Drug Assessment Centers (RADACs) when creating these maps, as all of these providers must be in network for all plans due to the nature of service they provide.