

GEO-ACCESS MAPS

For 1st Quarter 2022

The following Geo-Access maps are generated by the KanCare Managed Care Organizations (MCOs) each quarter and illustrate the geographical coverage of providers throughout the state for specific provider types. The format for the maps has been updated to reflect changes with KanCare 2.0 and in accordance with the Medicaid and CHIP Managed Care Final Rule.

The Geographic Mapping Reports allow KDHE to evaluate the growth of the network, identify gaps in coverage, monitor MCO compliance with the KanCare Network Adequacy Standards, and provide constructive feedback to the MCOs.

The provider categories included in the maps are listed below:

- Adult Primary Care Providers (PCPs)
- Pediatric Primary Care Providers (PCPs)
- OB/GYN
- Adult Behavioral Health (non-waiver)

- Pediatric Behavioral Health (non-waiver)
- Adult Specialists
- Pediatric Specialists
- Hospital

- Pharmacy
- Dental and Vision
- Ancillary Services
- HCBS (fixed-site)

Each map identifies the specialty and—where applicable—population for the service identified. Only providers contracted for the specified service are shown, including providers in border states. Provider service locations are identified on each map as a small dot and colored circles are used to represent the radius in miles from each provider service location (for the identified urban-rural classification). The size of each circle corresponds to distance requirements identified in the network standards.

For each map, a count will display the number of unique providers and locations. In some instances, many providers practice in a single location. Providers may also have multiple practice locations.

The index below identifies the classification indicators used in the maps. For all maps, the following scale is used.







KanCare Managed Care Organization Mapped Provider Count Report Aetna Better Health

			URBAN & SEMI-URBAN		RURAL & FRONTIER	
Provider Specialty Type	# Unique	# Unique Locations	Percent of Members	Mean Distance from	Percent of Members	Mean Distance from
	Providers		within Access Standard	Member to Provider	within Access Standard	Member to Provider
				Туре		Туре
Primary Care Physicians			20 MILES / 40 MINUTES		30 MILES / 4	5 MINUTES
Adult Primary Care Providers	2500	790	100.0%	1.5	100.0%	3.9
Pediatric Primary Care Providers	3113	828	100.0%	1.6	100.0%	3.9
OB/GYN			15 MILES / 30	O MINUTES	60 MILES / 9	0 MINUTES
OB/GYN	499	254	99.9%	3.1	100.0%	13.7
Behavioral Health			30 MILES / 60	O MINUTES	60 MILES / 9	O MINUTES
Adult Behavioral Health	3427	1007	100.0%	1.4	100.0%	5.8
Pediatric Behavioral Health	4077	1024	100.0%	1.5	100.0%	5.8
Specialist						
ADULT SPECIALIST			30 MILES / 60	O MINUTES	90 MILES / 1	35 MINUTES
Allergy	39	51	97.1%	8.1	100.0%	41.0
Cardiology	507	296	100.0%	2.9	100.0%	15.6
Dermatology	58	118	100.0%	4.8	100.0%	20.4
Gastroenterology	145	114	100.0%	7.5	99.7%	40.3
General Surgery	469	358	100.0%	3.0	100.0%	7.9
Hematology/Oncology	244	180	100.0%	4.5	100.0%	23.6
Nephrology	131	131	100.0%	5.2	100.0%	25.8
Neurology	358	223	100.0%	3.9	100.0%	16.4
Ophthalmology	117	102	100.0%	6.2	100.0%	25.0
Orthopedics	306	254	100.0%	3.2	100.0%	10.9
Otolaryngology	128	96	100.0%	5.5	100.0%	27.1
Physical Medicine/Rehab	84	91	100.0%	6.7	90.8%	51.7
Plastic and Reconstructive Surgery	57	89	96.7%	9.5	92.3%	56.2
Podiatry	65	81	100.0%	6.4	100.0%	21.0
Psychiatrist	524	389	100.0%	2.2	100.0%	8.4
NOTE: The standard for this specialty differs from	other specialties in	n this group.	15 MILES / 30 I	MINUTES 1	60 MILES / 90	MINUTES \uparrow
Pulmonary Disease	212	150	100.0%	5.5	100.0%	27.1
Urology	116	82	100.0%	6.2	99.8%	25.0



KanCare Managed Care Organization Mapped Provider Count Report Aetna Better Health

			URBAN & SEMI-URBAN		RURAL & FRONTIER	
Provider Specialty Type	# Unique Providers	# Unique Locations	Percent of Members within Access Standard	Mean Distance from Member to Provider Type	Percent of Members within Access Standard	Mean Distance from Member to Provider Type
PEDIATRIC SPECIALIST			30 MILES / 60 MINUTES		90 MILES / 135 MINUTES	
Allergy	39	50	97.7%	8.0	100.0%	45.1
Cardiology	507	296	100.0%	3.2	100.0%	15.3
Dermatology	58	118	100.0%	5.0	100.0%	19.9
Gastroenterology	145	114	100.0%	7.3	99.6%	43.7
General Surgery	468	358	100.0%	3.3	100.0%	7.8
Hematology/Oncology	244	180	100.0%	4.8	100.0%	22.3
Neonatology	56	24	94.5%	15.3	66.7%	97.5
Nephrology	130	131	100.0%	5.4	100.0%	28.4
Neurology	358	223	100.0%	4.2	100.0%	17.3
Ophthalmology	117	102	100.0%	5.9	100.0%	27.2
Orthopedics	306	254	100.0%	3.4	100.0%	10.8
Otolaryngology	128	96	100.0%	5.6	100.0%	30.2
Physical Medicine/Rehab	84	91	100.0%	6.5	85.0%	62.3
Plastic and Reconstructive Surgery	57	89	97.3%	8.8	86.9%	66.0
Podiatry	65	81	100.0%	6.4	100.0%	22.4
Psychiatrist	523	387	100.0%	2.4	100.0%	8.4
NOTE: The standard for this specialty differs from	other specialties in	n this group.	15 MILES / 30 N	MINUTES 1	60 MILES / 90	MINUTES 1
Pulmonary Disease	212	150	100.0%	5.5	100.0%	29.8
Urology	116	82	100.0%	6.4	99.7%	24.3
Hospital			30 MILES / 60	MINUTES	60 MILES / 9	0 MINUTES
Hospital	143	147	100.0%	4.6	100.0%	7.7
Pharmacy			10 MILES / 20	MINUTES	30 MILES / 4	5 MINUTES
Pharmacy	685	680	99.9%	1.6	100.0%	4.1
Vision			30 MILES / 60	O MINUTES	60 MILES / 9	0 MINUTES
Optometry	404	301	100.0%	2.0	100.0%	8.5
Dental			20 MILES / 40	O MINUTES	30 MILES /4	5 MINUTES
Adult Dental Primary Care	320	225	100.0%	2.6	97.8%	9.3
Pediatric Dental Primary Care	376	253	100.0%	2.5	97.6%	9.0



KanCare Managed Care Organization Mapped Provider Count Report Aetna Better Health

URBAN & SEMI-URBAN

RURAL & FRONTIER

Provider Specialty Type	# Unique Providers	# Unique Locations	Percent of Members within Access Standard	Mean Distance from Member to Provider	Percent of Members within Access Standard	Mean Distance from Member to Provider Type
Ancillary Services			30 MILES / 60		60 MILES / S	
Physical Therapy	654	227	100.0%	3.2	100.0%	14.4
Occupational Therapy	222	119	100.0%	4.3	92.6%	31.4
Speech Therapy	227	112	97.5%	6.8	92.6%	36.9
X-Ray	157	163	100.0%	4.2	100.0%	7.7
Lab	187	195	100.0%	4.4	100.0%	7.0
NOTE: The standard for this specialty differs fro	om other specialties i	n this group.			30 MILES / 60 MINUTES ↑	
			URBAN & SEI	MI-URBAN	RURAL &	FRONTIER
			30 MILES / 60	O MINUTES	60 MILES / 1	00 MINUTES
Provider Specialty Type	# Unique Providers	# Unique Locations	Percent of Members within Access Standard	Mean Distance from Member to Specialist	Percent of Members within Access Standard	Mean Distance from Member to Specialist
Adult Day Care PT 55/PS 410/PC	S5101 & S510	02				
FE Waiver Providers	131	138	100.0%	4.3	100.0%	13.6
Day Supports PT 55/PS 520/PC T	2021		·			
IDD Waiver Providers	124	140	100.0%	3.5	100.0%	17.1



KanCare Managed Care Organization Mapped Provider Count Report Sunflower State Health Plan

			URBAN & SEI	MI-URBAN	RURAL &	FRONTIER
Provider Specialty Type	# Unique Providers	# Unique Locations	Percent of Members within Access Standard	Mean Distance from Member to Provider Type	Percent of Members within Access Standard	Mean Distance from Member to Provider Type
Primary Care Physicians			20 MILES / 40	O MINUTES	30 MILES / 4	15 MINUTES
Adult Primary Care Providers	3,435	1,042	100.0%	1.4	100.0%	3.0
Pediatric Primary Care Providers	4,281	1,086	100.0%	1.5	100.0%	3.2
OB/GYN			15 MILES / 30	O MINUTES	60 MILES / 9	00 MINUTES
OB/GYN	467	201	99.9%	3.2	97.6%	16.5
Behavioral Health			30 MILES / 60	O MINUTES	60 MILES / 9	00 MINUTES
Adult Behavioral Health	3,573	1,180	100.0%	1.2	100.0%	5.0
Pediatric Behavioral Health	4,317	1,225	100.0%	1.3	100.0%	5.3
Specialist						
ADULT SPECIALIST			30 MILES / 60	O MINUTES	90 MILES / 1	35 MINUTES
Allergy	47	32	99.1%	7.8	100.0%	38.4
Cardiology	486	160	100.0%	4.6	100.0%	21.2
Dermatology	93	69	99.9%	7.8	100.0%	36.7
Gastroenterology	144	73	100.0%	7.3	99.8%	40.4
General Surgery	463	250	100.0%	3.4	100.0%	9.9
Hematology/Oncology	230	79	100.0%	5.6	99.8%	29.7
Nephrology	124	68	99.1%	7.3	100.0%	31.2
Neurology	352	135	100.0%	5.2	100.0%	26.5
Ophthalmology	161	184	100.0%	2.9	100.0%	16.0
Orthopedics	293	151	100.0%	3.8	100.0%	15.9
Otolaryngology	130	58	100.0%	6.2	100.0%	34.4
Physical Medicine/Rehab	68	54	100.0%	6.6	92.2%	51.9
Plastic and Reconstructive Surgery	58	41	89.9%	13.1	94.3%	59.2
Podiatry	65	64	99.9%	6.6	100.0%	27.8
Psychiatrist*	564	318	99.9%	2.2	100.0%	10.4
*NOTE: The standard for this specialty differs fron	n other specialties i	n this group.	15 MILES / 30	MINUTES	60 MILES / 9	00 MINUTES
Pulmonary Disease	221	86	100.0%	5.9	100.0%	31.3
Urology	86	57	100.0%	6.9	99.8%	28.0



KanCare Managed Care Organization Mapped Provider Count Report Sunflower State Health Plan

			URBAN & SEI	MI-URBAN	RURAL & I	FRONTIER
Provider Specialty Type	# Unique Providers	# Unique Locations	Percent of Members within Access Standard	Mean Distance from Member to Provider Type	Percent of Members within Access Standard	Mean Distance from Member to Provider Type
PEDIATRIC SPECIALIST			30 MILES / 60 MINUTES		90 MILES / 135 MINUTES	
Allergy	49	34	99.3%	7.6	100.0%	41.5
Cardiology	488	162	100.0%	4.6	100.0%	21.0
Dermatology	93	69	99.9%	7.2	100.0%	37.7
Gastroenterology	145	74	100.0%	7.0	99.8%	42.5
General Surgery	466	251	100.0%	3.5	100.0%	9.9
Hematology/Oncology	232	80	100.0%	5.6	99.8%	30.0
Neonatology	84	24	98.1%	12.3	70.5%	91.0
Nephrology	124	68	99.3%	6.9	100.0%	31.5
Neurology	353	135	100.0%	5.2	100.0%	27.0
Ophthalmology	161	184	100.0%	2.9	100.0%	18.7
Orthopedics	296	152	100.0%	3.9	100.0%	16.1
Otolaryngology	130	58	100.0%	6.2	100.0%	36.7
Physical Medicine/Rehab	68	54	100.0%	6.4	88.3%	58.9
Plastic and Reconstructive Surgery	59	41	89.6%	13.1	90.6%	65.6
Podiatry	67	64	99.9%	6.7	100.0%	29.0
Psychiatrist*	569	319	99.9%	2.4	100.0%	10.7
*NOTE: The standard for this specialty differs fror	n other specialties i	in this group.	15 MILES / 30	MINUTES	60 MILES / 9	00 MINUTES
Pulmonary Disease	221	86	100.0%	5.8	100.0%	33.1
Urology	86	57	100.0%	6.9	99.8%	27.6
Hospital			30 MILES / 60	MINUTES	60 MILES / 9	00 MINUTES
Hospital	276	333	100.0%	3.2	100.0%	5.3
Pharmacy			10 MILES / 20	MINUTES	30 MILES / 4	15 MINUTES
Pharmacy	629	619	99.8%	1.5	100.0%	3.7
Vision			30 MILES / 60	MINUTES	60 MILES / 9	00 MINUTES
Optometry	462	418	100.0%	1.8	100.0%	6.5
Dental			20 MILES / 40	MINUTES	30 MILES /4	5 MINUTES
Adult Dental Primary Care	291	247	100.0%	3.2	99.9%	7.9
Pediatric Dental Primary Care	275	209	100.0%	2.6	96.7%	13.2



Day Supports PT 55/PS 520/PC T2021

175

269

IDD Waiver Providers

KanCare Managed Care Organization Mapped Provider Count Report Sunflower State Health Plan

_			URBAN & SEI	MI-URBAN	RURAL &	FRONTIER
Provider Specialty Type	# Unique	# Unique Locations	Percent of Members	Mean Distance from	Percent of Members	Mean Distance from
	Providers		within Access Standard	Member to Provider	within Access Standard	Member to Provider
				Type		Type
Ancillary Services			30 MILES / 60	O MINUTES	60 MILES / 9	90 MINUTES
Physical Therapy	866	388	100.0%	2.6	100.0%	4.8
Occupational Therapy	370	267	100.0%	2.6	100.0%	8.2
Speech Therapy	304	164	100.0%	3.4	100.0%	19.9
X-Ray	195	211	100.0%	3.9	100.0%	8.3
Lab*	205	218	100.0%	4.4	100.0%	8.9
*NOTE: The standard for this specialty di	iffers from other specialties	in this group.			30 MILES / 6	50 MINUTES
			URBAN & SEI	MI-URBAN	RURAL &	FRONTIER
			30 MILES / 60	O MINUTES	60 MILES / 1	00 MINUTES
Provider Specialty Type	# Unique	# Unique Locations	Percent of Members	Mean Distance from	Percent of Members	Mean Distance from
	Providers		within Access Standard	Member to Specialist	within Access Standard	Member to Specialist
Adult Day Care PT 55/PS 410	/PC S5101 & S510	2				
FE Waiver Providers	172	184	100.0%	2.1	100.0%	10.0

100.0%

100.0%

9.5

2.3



KanCare Managed Care Organization Mapped Provider Counts United HealthCare

			URBAN & SE	URBAN & SEMI-URBAN		RURAL & FRONTIER	
Provider Specialty Type	# Unique Providers	# Unique Locations	Percent of Members within Access Standard	Mean Distance from Member to Provider Type	Percent of Members within Access Standard	Mean Distance from Member to Provider Type	
Primary Care Physicians			20 MILES / 40		30 MILES / 4		
Adult Primary Care Providers	3667	1159	99.9%	0.9	100.0%	2.2	
Pediatric Primary Care Providers	3905	1166	99.9%	1.0	100.0%	2.4	
OB/GYN			15 MILES / 30	MINUTES	60 MILES / 9	00 MINUTES	
OB/GYN	326	185	98.4%	2.6	99.8%	11.5	
Behavioral Health			30 MILES / 60	MINUTES	60 MILES / 9	O MINUTES	
Adult Behavioral Health	3201	1335	100.0%	0.8	100.0%	4.2	
Pediatric Behavioral Health	3712	1383	100.0%	0.9	100.0%	4.3	
Specialist							
ADULT SPECIALIST			30 MILES / 60	MINUTES	90 MILES / 13	35 MINUTES	
Allergy	45	38	97.2%	6.5	95.8%	36.1	
Cardiology	370	201	99.9%	3.1	100.0%	10.9	
Dermatology	54	62	97.5%	5.9	97.5%	23.8	
Gastroenterology	118	91	99.9%	4.9	98.2%	32.4	
General Surgery	338	241	100.0%	2.6	100.0%	7.4	
Hematology/Oncology	212	101	99.9%	3.5	99.1%	17.4	
Nephrology	79	53	94.1%	6.6	97.5%	29.4	
Neurology	238	114	100.0%	3.4	99.7%	20.1	
Ophthalmology	80	119	99.9%	2.7	100.0%	17.1	
Orthopedics	233	168	99.9%	3.2	100.0%	9.5	
Otolaryngology	110	103	99.9%	3.5	99.9%	19.1	
Physical Medicine/Rehab	78	95	99.9%	4.3	96.2%	31.7	
Plastic and Reconstructive Surgery	42	52	93.3%	7.8	83.8%	55.9	
Podiatry	58	106	99.9%	3.6	100.0%	12.6	
Psychiatrist	452	375	99.6%	1.7	100.0%	6.2	
NOTE: The standard for this specialty differs from	other specialties in	this group.	15 MILES / 30 I	MINUTES 夰	60 MILES / 90	MINUTES 夰	
Pulmonary Disease	129	89	98.7%	4.4	99.9%	24.8	
Urology	109	95	99.9%	3.9	99.7%	13.9	



KanCare Managed Care Organization Mapped Provider Counts United HealthCare

			URBAN & SEMI-URBAN		RURAL & FRONTIER	
Provider Specialty Type	# Unique Providers	# Unique Locations	Percent of Members within Access Standard	Mean Distance from Member to Provider Type	Percent of Members within Access Standard	Mean Distance from Member to Provider Type
PEDIATRIC SPECIALIST			30 MILES / 60 MINUTES		90 MILES / 135 MINUTES	
Allergy	45	38	97.7%	6.4	94.5%	39.2
Cardiology	367	199	99.9%	3.1	100.0%	10.7
Dermatology	54	62	98.0%	5.8	97.8%	22.2
Gastroenterology	118	91	99.9%	4.8	97.7%	34.7
General Surgery	338	241	100.0%	2.7	100.0%	7.4
Hematology/Oncology	212	101	99.9%	3.7	99.4%	16.9
Neonatology	74	29	94.1%	8.1	63.9%	87.6
Nephrology	78	53	95.2%	6.2	97.8%	28.3
Neurology	238	114	100.0%	3.6	99.6%	21.5
Ophthalmology	135	151	99.9%	2.6	100.0%	19.1
Orthopedics	233	168	99.9%	3.2	100.0%	9.3
Otolaryngology	110	103	99.9%	3.7	99.8%	22.9
Physical Medicine/Rehab	78	95	99.9%	4.3	96.4%	32.6
Plastic and Reconstructive Surgery	42	52	94.6%	7.3	78.7%	61.9
Podiatry	58	106	99.9%	3.7	100.0%	12.1
Psychiatrist	452	375	99.6%	1.7	100.0%	6.3
NOTE: The standard for this specialty differs from	other specialties in	n this group.	15 MILES / 30 I	MINUTES 1	60 MILES / 90	MINUTES 1
Pulmonary Disease	129	89	98.9%	4.4	99.9%	25.0
Urology	109	95	99.9%	4.0	99.8%	13.4
Hospital			30 MILES / 60	O MINUTES	60 MILES / 9	0 MINUTES
Hospital	220	204	100.0%	2.8	100.0%	4.9
Pharmacy			10 MILES / 20	O MINUTES	30 MILES / 4	5 MINUTES
Pharmacy	679	652	99.1%	1.2	100.0%	3.1
Vision			30 MILES / 60	O MINUTES	60 MILES / 9	O MINUTES
Optometry	472	508	100.0%	1.3	100.0%	4.8
Dental			20 MILES / 40	O MINUTES	30 MILES /4	5 MINUTES
Adult Dental Primary Care	292	187	99.9%	2.2	92.6%	9.9
Pediatric Dental Primary Care	340	219	99.9%	2.1	96.7%	8.1



KanCare Managed Care Organization Mapped Provider Counts United HealthCare

			URBAN & SE	MI-URBAN	RURAL &	FRONTIER
Provider Specialty Type	# Unique Providers	# Unique Locations	Percent of Members within Access Standard	Mean Distance from Member to Specialist	Percent of Members within Access Standard	Mean Distance from Member to Specialist
Ancillary Services			30 MILES / 60	O MINUTES	60 MILES / 9	00 MINUTES
Physical Therapy	790	459	100.0%	1.7	100.0%	4.1
Occupational Therapy	345	332	100.0%	2.0	100.0%	4.6
Speech Therapy	333	300	100.0%	2.3	100.0%	4.7
X-Ray	292	256	100.0%	2.6	100.0%	4.8
Lab	271	244	100.0%	2.7	99.9%	4.8
NOTE: The standard for this specialty differs	from other specialties in	this group.			30 MILES / 60 MINUTES \uparrow	
			URBAN & SEI	MI-URBAN	RURAL & I	FRONTIER
			30 MILES / 60	MINUTES	60 MILES / 1	00 MINUTES
Provider Specialty Type	# Unique Providers	# Unique Locations	Percent of Members within Access Standard	Mean Distance from Member to Specialist	Percent of Members within Access Standard	Mean Distance from Member to Specialist
Adult Day Care PT 55/PS 410/P	C S5101 & S510	2				
FE Waiver Providers	142	157	100.0%	2.2	100.0%	10.5
Day Supports PT 55/PS 520/PC	T2021					
IDD Waiver Providers	159	275	99.9%	1.8	100.0%	5.8

KanCare Managed Care Organization

Network Access As of April 1, 2022

PHYSICIANS

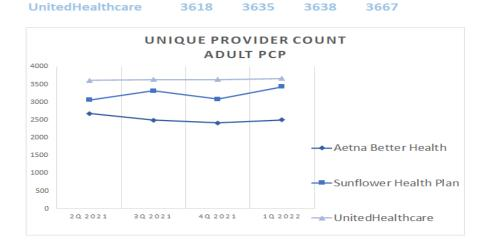
Primary Care Providers (PCP)

Quarterly Unique Provider Count

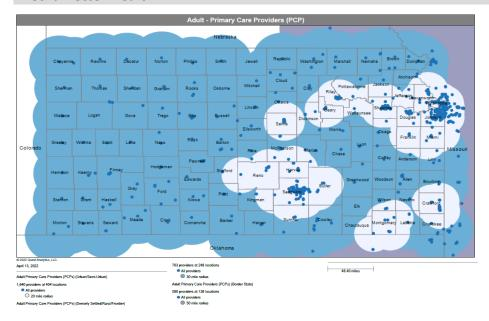
 2Q 2021
 3Q 2021
 4Q 2021
 1Q 2022

 Aetna Better Health
 2682
 2495
 2421
 2500

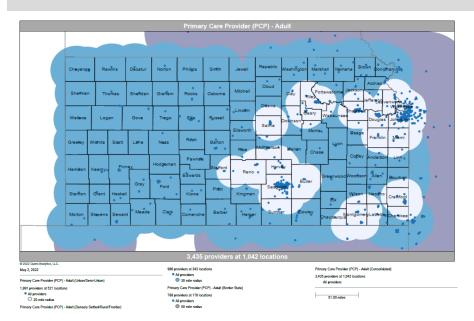
 Sunflower Health Plan
 3066
 3319
 3087
 3435

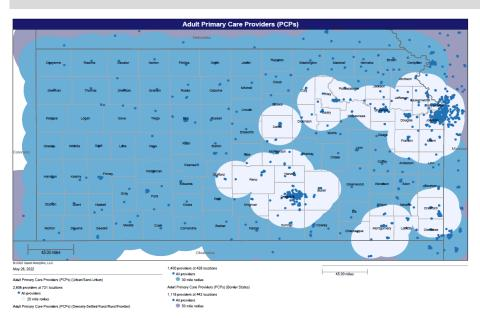


Aetna Better Health



Sunflower Health Plan



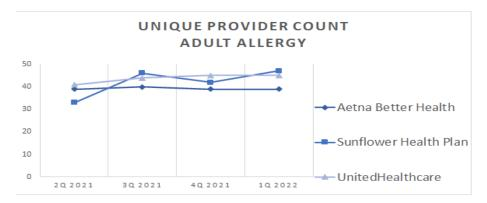


Allergy

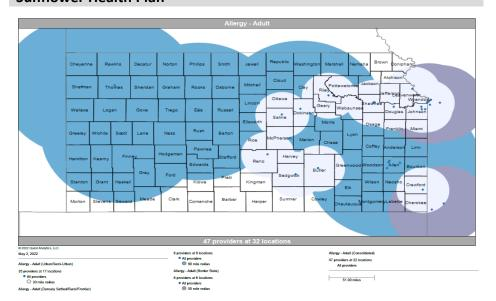
Quarterly Unique Provider Count

2Q 2021 3Q 2021 4Q 2021 1Q 2022

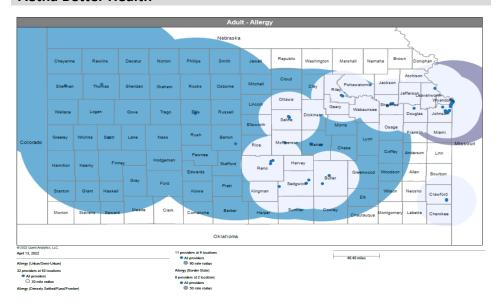
Aetna Better Health	39	40	39	39
Sunflower Health Plan	33	46	42	47
UnitedHealthcare	41	44	45	45

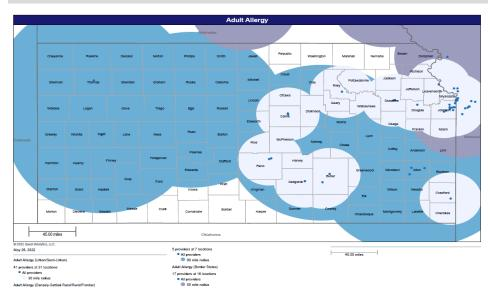


Sunflower Health Plan



Aetna Better Health







Cardiology

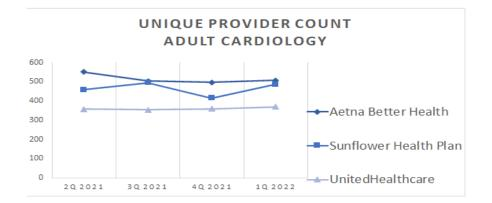
Quarterly Unique Provider Count

2Q 2021 3Q 2021 4Q 2021Q 2022

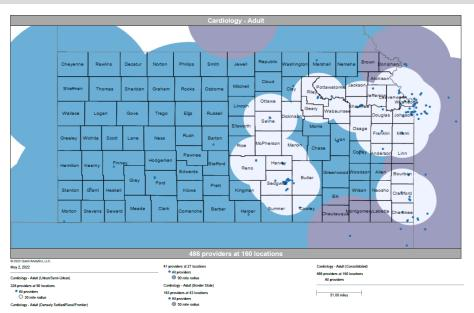
 Aetna Better Health
 551
 503
 496
 507

 Sunflower Health Plan
 458
 494
 415
 486

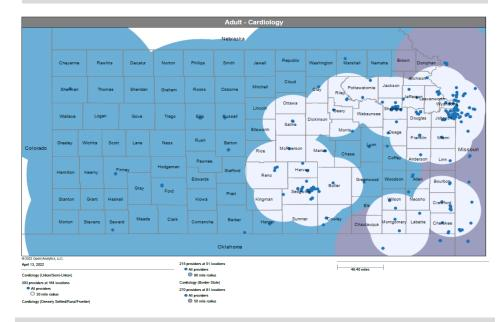
 UnitedHealthcare
 357
 354
 359
 370

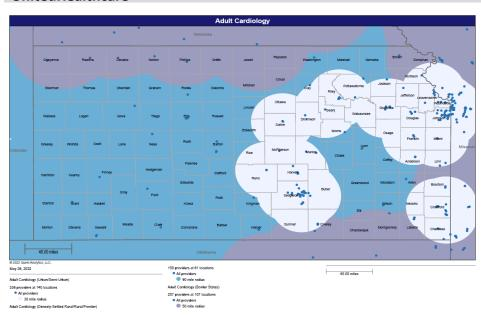


Sunflower Health Plan



Aetna Better Health





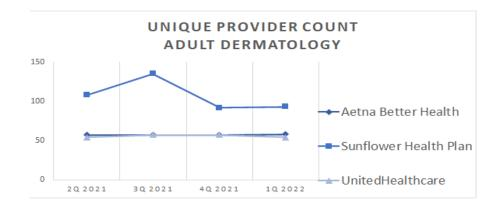


Dermatology

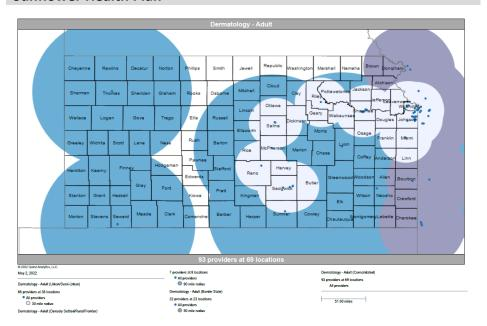
Quarterly Unique Provider Count

2Q 2021 3Q 2021 4Q 2021Q 2022

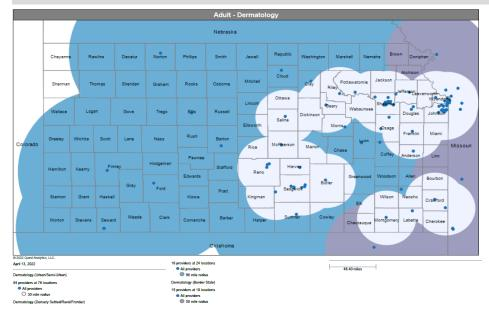
Aetna Better Health	57	57	57	58
Sunflower Health Plan	108	135	92	93
UnitedHealthcare	54	57	57	54

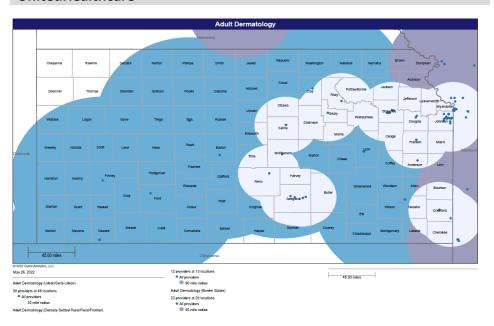


Sunflower Health Plan



Aetna Better Health





Gastroenterology

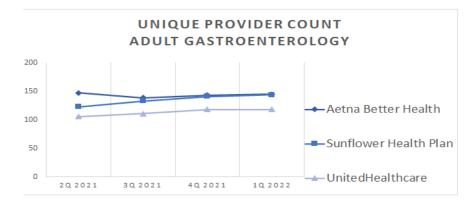
Quarterly Unique Provider Count

2Q 2021 3Q 2021 4Q 2021 1Q 2022

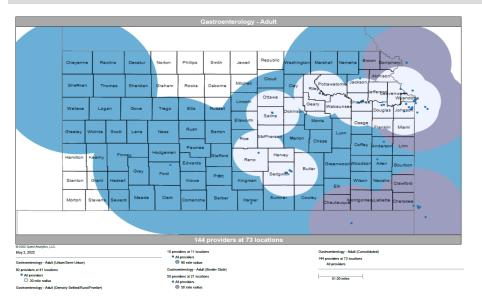
 Aetna Better Health
 147
 139
 143
 145

 Sunflower Health Plan
 123
 133
 141
 144

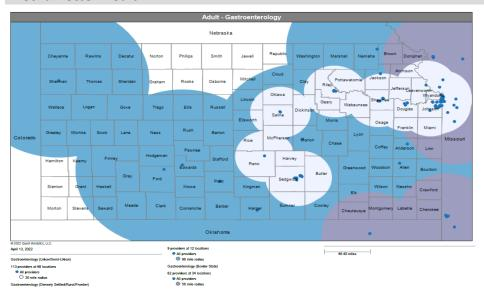
 UnitedHealthcare
 106
 111
 118
 118

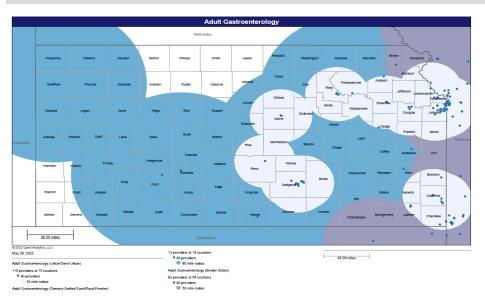


Sunflower Health Plan



Aetna Better Health





General Surgery

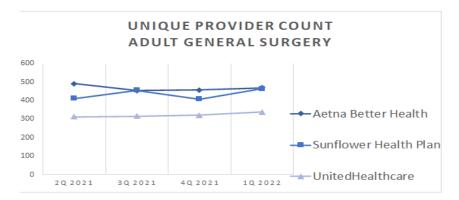
Quarterly Unique Provider Count

2Q 2021 3Q 2021 4Q 2021 1Q 2022

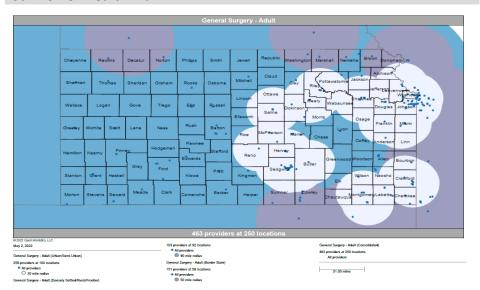
 Aetna Better Health
 491
 453
 457
 469

 Sunflower Health Plan
 411
 455
 407
 463

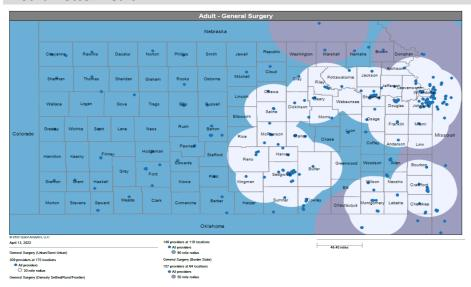
 UnitedHealthcare
 312
 316
 321
 338

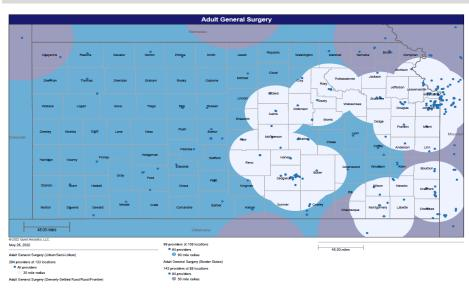


Sunflower Health Plan



Aetna Better Health





Hematology/Oncology

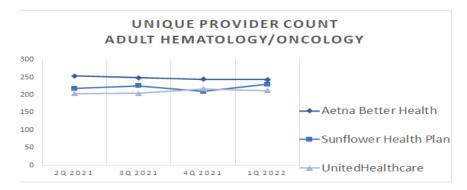
Quarterly Unique Provider Count

2Q 2021 3Q 2021 4Q 2021 1Q 2022

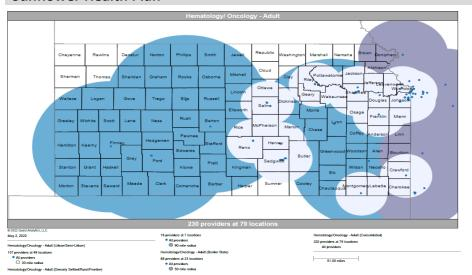
 Aetna Better Health
 254
 249
 245
 244

 Sunflower Health Plan
 218
 226
 210
 230

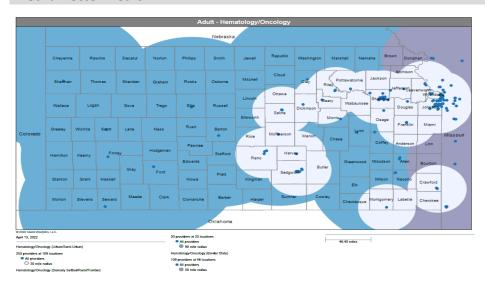
 UnitedHealthcare
 204
 205
 217
 212

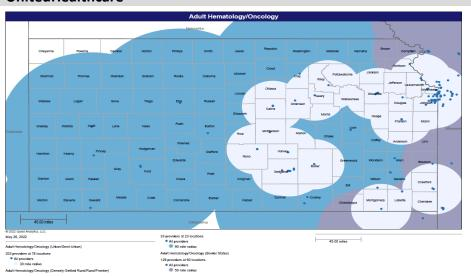


Sunflower Health Plan



Aetna Better Health



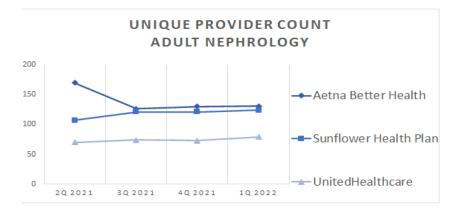


Nephrology

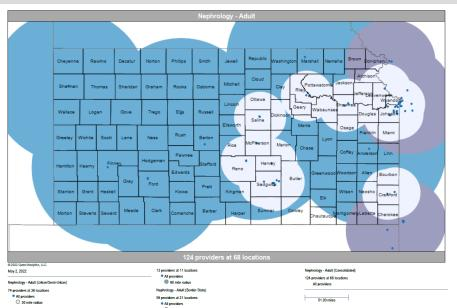
Quarterly Unique Provider Count

2Q 2021 3Q 2021 4Q 2021 1Q 2022

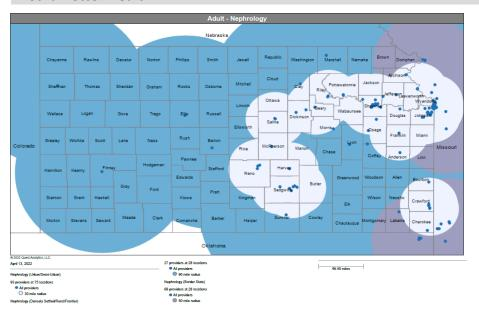
Aetna Better Health	170	126	130	131
Sunflower Health Plan	107	121	121	124
UnitedHealthcare	70	74	73	79

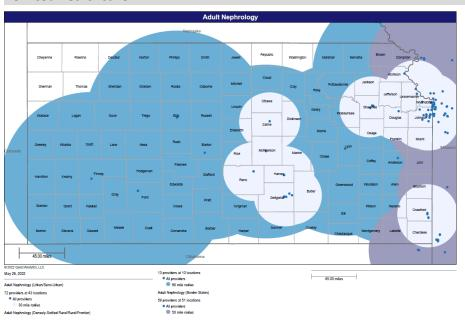


Sunflower Health Plan



Aetna Better Health



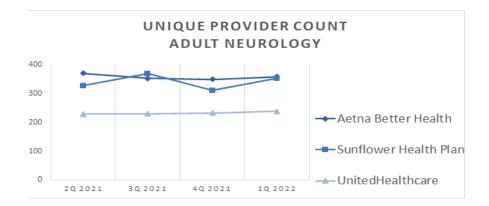


Neurology

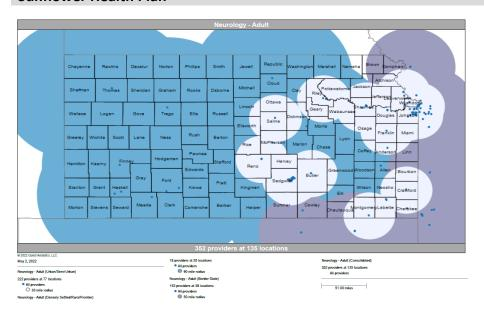
Quarterly Unique Provider Count

2Q 2021 3Q 2021 4Q 2021 1Q 2022

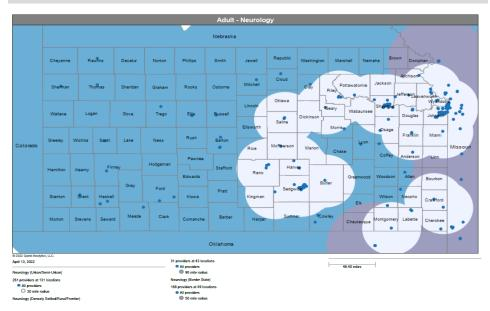
Aetna Better Health	370	352 349		358	
Sunflower Health Plan	327	369	310	352	
UnitedHealthcare	229	230	232	238	

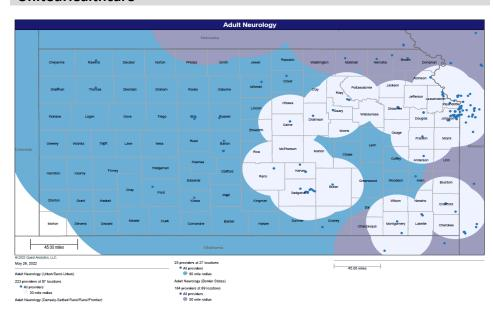


Sunflower Health Plan



Aetna Better Health



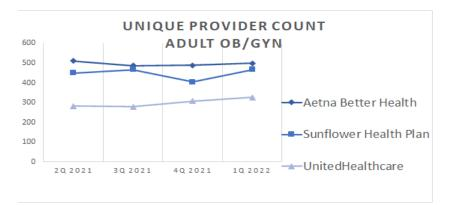


Obstetrics/Gynecology (OB/GYN)

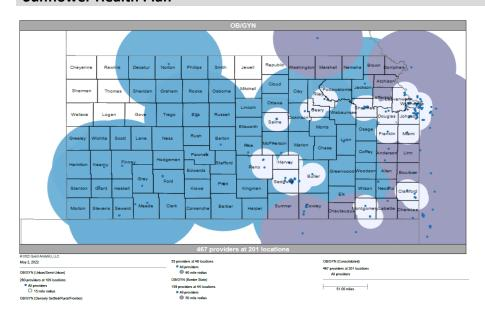
Quarterly Unique Provider Count

2Q 2021 3Q 2021 4Q 2021 1Q 2022

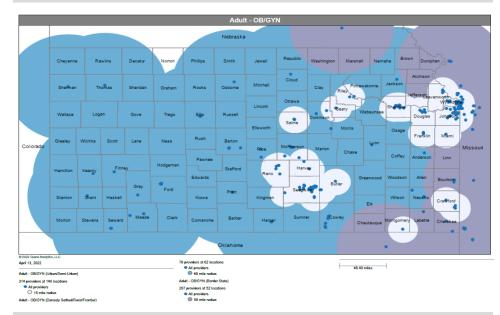
Aetna Better Health	511	488	499	
Sunflower Health Plan	450	467	405	467
UnitedHealthcare	282	279	307	326

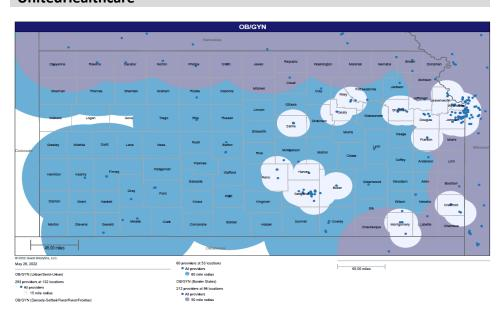


Sunflower Health Plan



Aetna Better Health





Ophthalmology

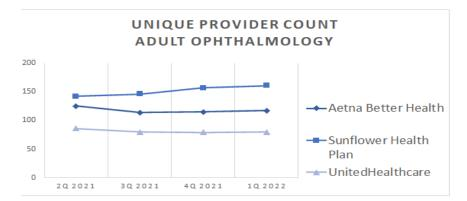
Quarterly Unique Provider Count

2Q 2021 3Q 2021 4Q 2021 1Q 2022

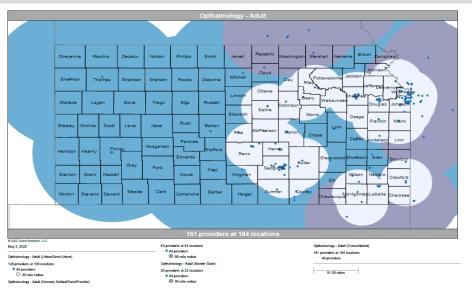
 Aetna Better Health
 125
 114
 115
 117

 Sunflower Health Plan
 142
 146
 157
 161

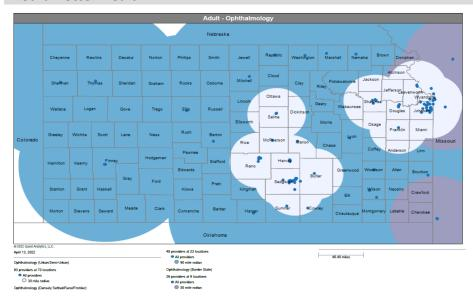
 UnitedHealthcare
 86
 80
 79
 80

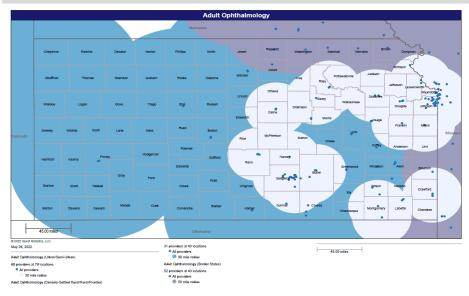


Sunflower Health Plan



Aetna Better Health



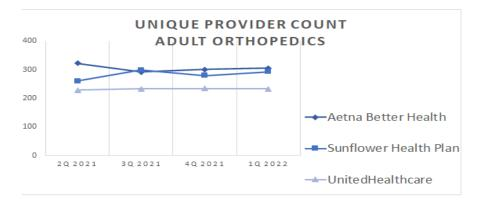


Orthopedics

Quarterly Unique Provider Count

2Q 2021 3Q 2021 4Q 2021 1Q 2022

Aetna Better Health 323 292 301 306 Sunflower Health Plan 261 299 280 293 UnitedHealthcare 229 233 234 233



Aetna Better Health



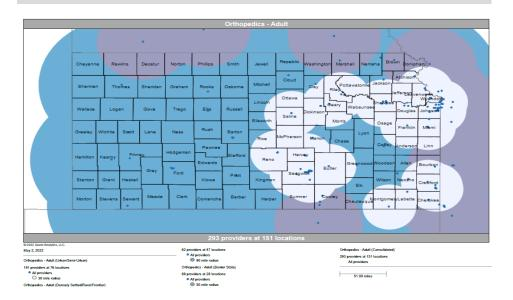
93 providers at 73 location

All providers

90 mile radius

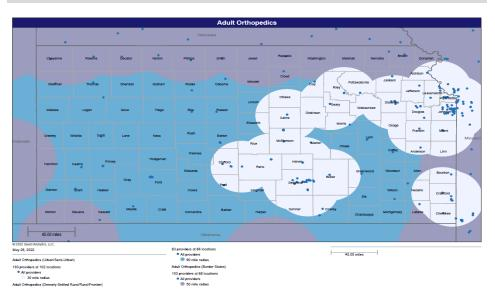
67 providers at 45 locatio

Sunflower Health Plan



UnitedHealthcare

Orthopedics (Urban/Semi-Urban



Otolaryngology

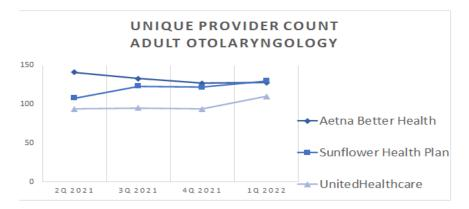
Quarterly Unique Provider Count

2Q 2021 3Q 2021 4Q 2021 1Q 2022

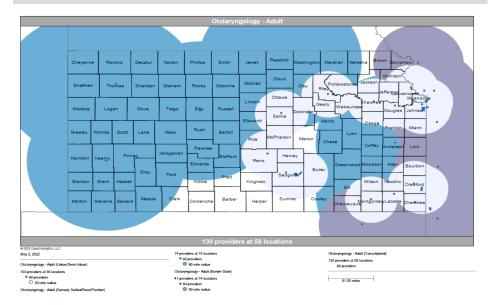
 Aetna Better Health
 141
 133
 127
 128

 Sunflower Health Plan
 108
 123
 122
 130

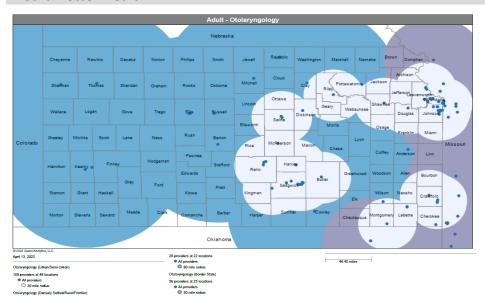
 UnitedHealthcare
 94
 95
 94
 110

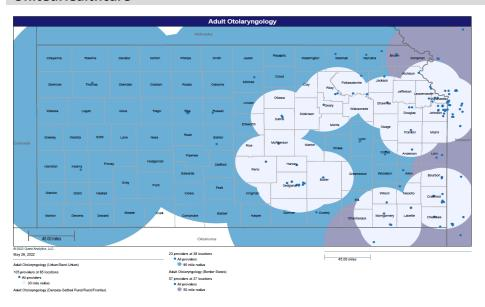


Sunflower Health Plan



Aetna Better Health





Physical Medicine/Rehab

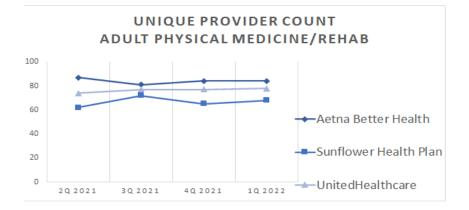
Quarterly Unique Provider Count

2Q 2021 3Q 2021 4Q 2021 1Q 2022

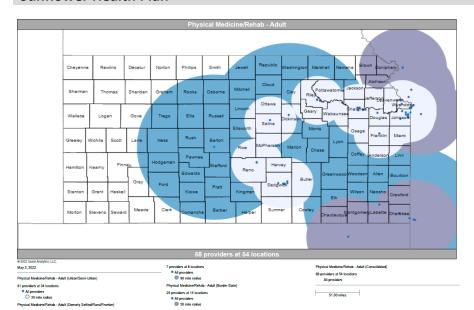
 Aetna Better Health
 87
 81
 84
 84

 Sunflower Health Plan
 62
 72
 65
 68

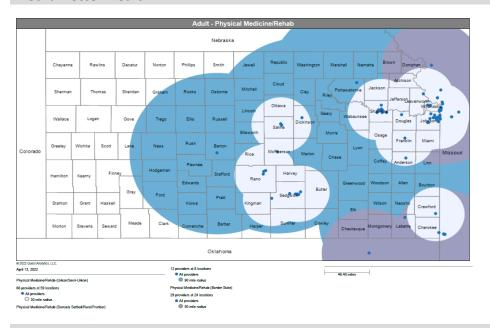
 UnitedHealthcare
 74
 77
 77
 78

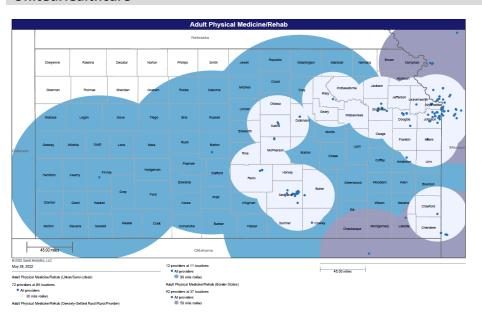


Sunflower Health Plan



Aetna Better Health



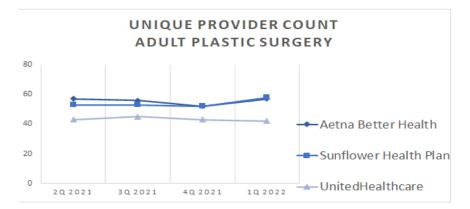


Plastic & Reconstructive Surgery

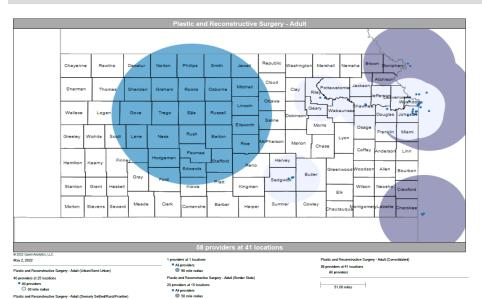
Quarterly Unique Provider Count

2Q 2021 3Q 2021 4Q 2021 1Q 2022

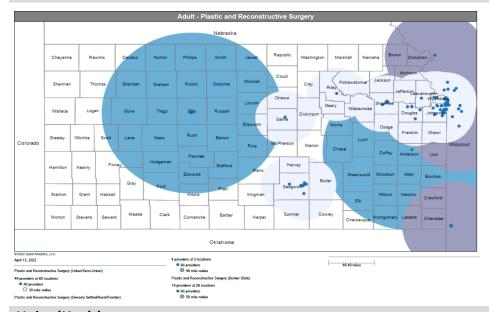
Aetna Better Health	57	56	52	57
Sunflower Health Plan	53	53	52	58
UnitedHealthcare	43	45	43	42

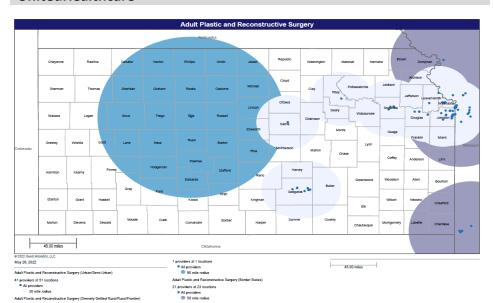


Sunflower Health Plan



Aetna Better Health



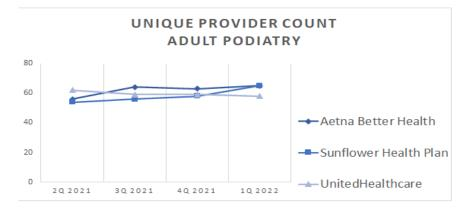


Podiatry

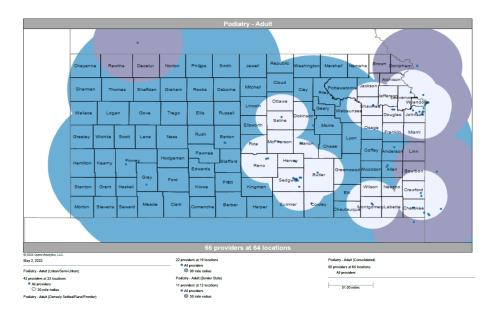
Quarterly Unique Provider Count

2Q 2021 3Q 2021 4Q 2021 1Q 2022

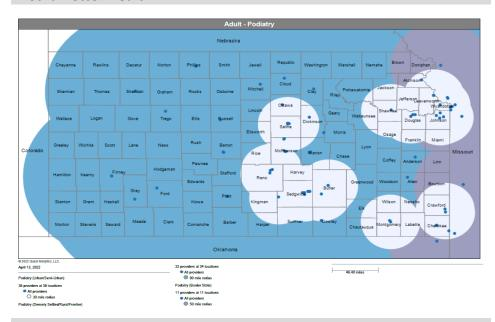
Aetna Better Health	56	64	63	65
Sunflower Health Plan	54	56	58	65
UnitedHealthcare	62	59	59	58

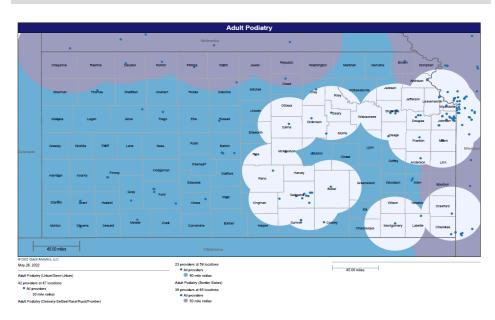


Sunflower Health Plan



Aetna Better Health



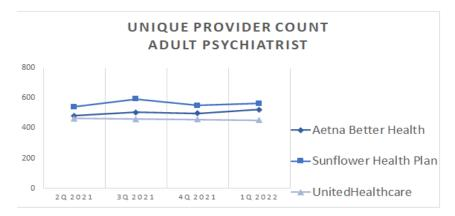


Psychiatrist

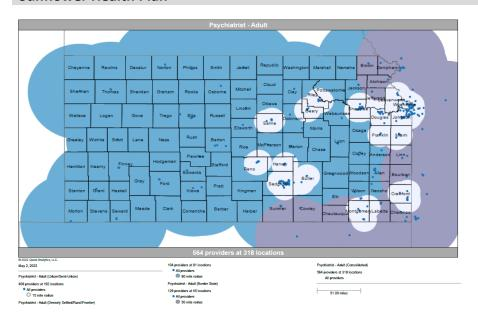
Quarterly Unique Provider Count

2Q 2021 3Q 2021 4Q 2021 1Q 2022

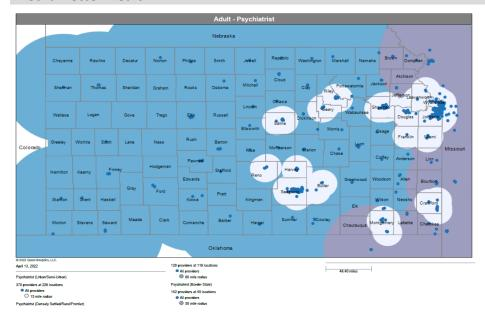
Aetna Better Health	483	504	504 499		
Sunflower Health Plan	542	594	551	564	
UnitedHealthcare	464	460	458	452	

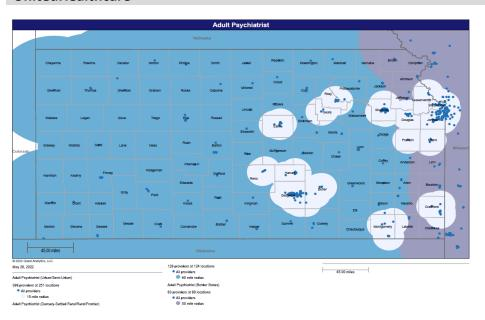


Sunflower Health Plan



Aetna Better Health



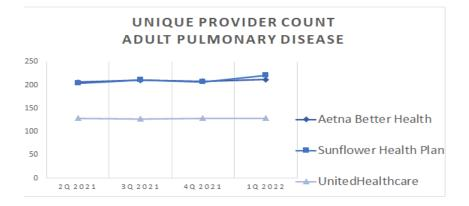


Pulmonary Disease

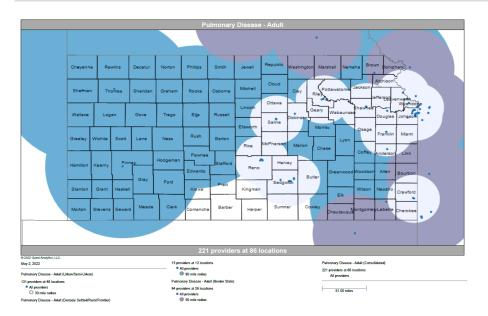
Quarterly Unique Provider Count

2Q 2021 3Q 2021 4Q 2021 1Q 2022

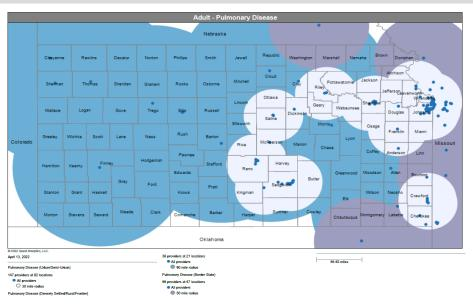
Aetna Better Health	206	210	208	212
Sunflower Health Plan	204	211	207	221
UnitedHealthcare	129	128	129	129

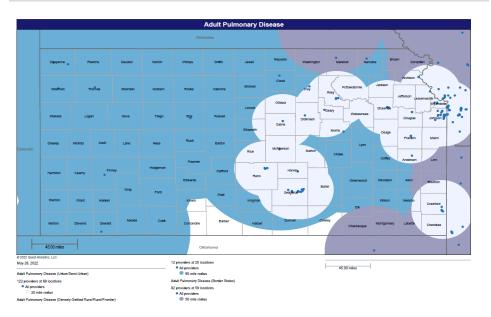


Sunflower Health Plan



Aetna Better Health





Urology

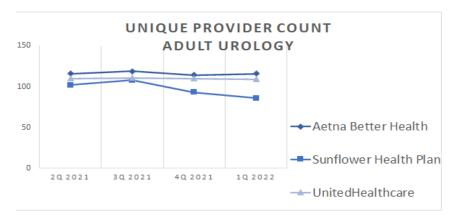
Quarterly Unique Provider Count

2Q 2021 3Q 2021 4Q 2021 1Q 2022

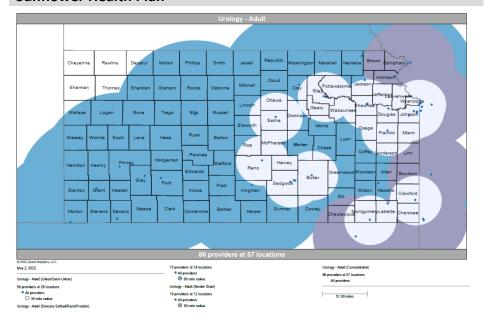
 Aetna Better Health
 116
 119
 114
 116

 Sunflower Health Plan
 102
 108
 93
 86

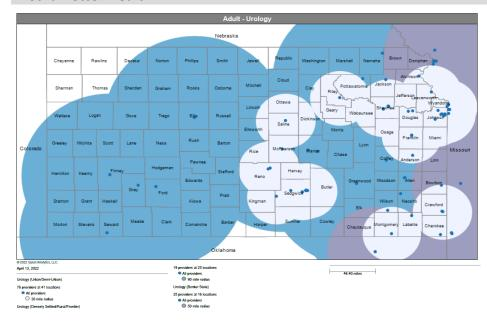
 UnitedHealthcare
 110
 111
 110
 109

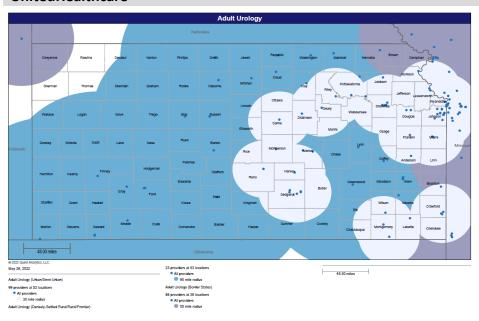


Sunflower Health Plan



Aetna Better Health



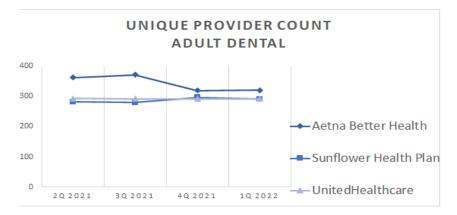


Dental Primary Care

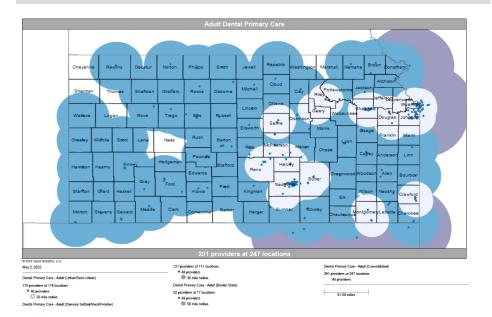
Quarterly Unique Provider Count

2Q 2021 3Q 2021 4Q 2021 1Q 2022

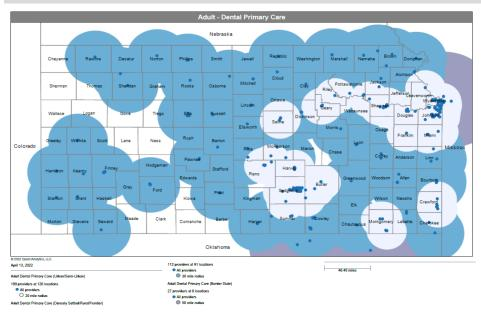
Aetna Better Health	362	372	319	320
Sunflower Health Plan	282	280	297	291
UnitedHealthcare	293	292	292	292

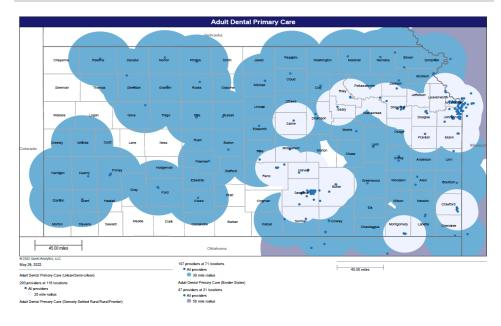


Sunflower Health Plan



Aetna Better Health







Behavioral Health

Behavioral Health

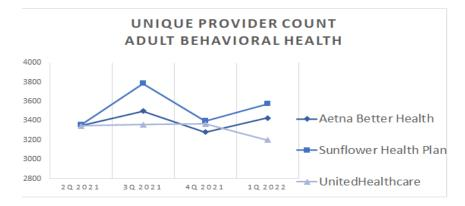
Quarterly Unique Provider Count

2Q 2021 3Q 2021 4Q 2021 1Q 2022

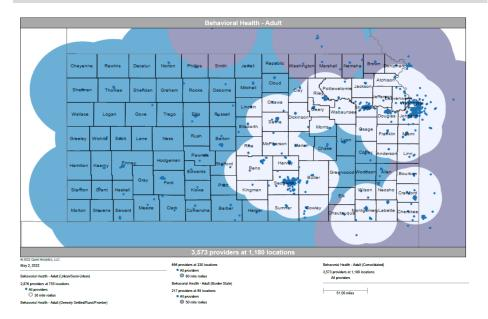
 Aetna Better Health
 3350
 3501
 3283
 3427

 Sunflower Health Plan
 3355
 3786
 3398
 3573

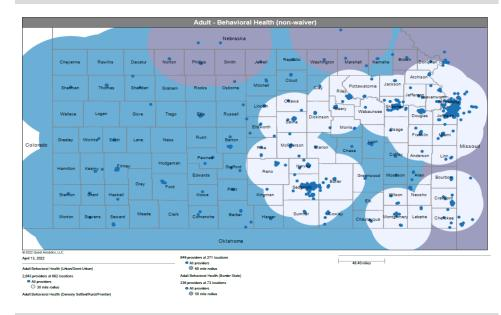
 UnitedHealthcare
 3347
 3360
 3368
 3201

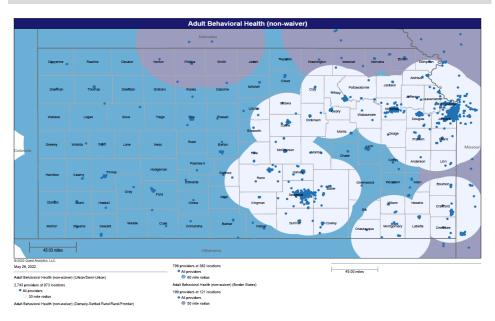


Sunflower Health Plan



Aetna Better Health







KanCare Managed Care Organization Network Access As of April 1, 2022 Description of Provider Types and Specialties

Provider Type/Specialty	Description
Primary Care Provider (PCP)	All KanCare members will select or be assigned to a PCP. The KanCare MCOs contract with PCPs to provide, to their members, primary care services including: • Basic diagnosis and treatment of common illnesses and medical conditions • Counseling and education on safe health behaviors, self-care skills, treatment options, and preventive services • Referrals to specialists for treatment and management of more complex conditions Family practitioners, general practitioners, internists, pediatricians, OB/GYNs, and other types of providers contracted to fulfill this purpose, may function as PCPs. In addition, physician assistants and nurse practitioners supporting the types of physicians listed above may function as PCPs. The access standard for urban and semi-urban counties is that a PCP be available within 20 miles of the member's residence.
Allergy	Allergists are doctors who specialize in diagnosis, treatment and management of allergies, asthma and immunologic disorders. The KanCare MCOs contract with allergists to provide these services to their members. The access standard for urban and semi-urban counties is that an allergist be available within 25 miles of the member's residence. For rural and frontier counties, an allergist should be available within 100 miles of the member's residence.
Cardiology	Cardiologists are doctors who specialize in diagnosing and treating diseases or conditions of the heart and blood vessels—the cardiovascular system. The KanCare MCOs contract with cardiologists and cardiovascular surgeons to provide these services to their members. The access standard for urban and semi-urban counties is that a cardiologist be available within 25 miles of the member's residence. For rural and frontier counties, a cardiologist should be available within 100 miles of the member's residence.
Dermatology	Dermatologists are doctors who specialize in diagnosis, treatment, and prevention of skin diseases or skin cancers. The KanCare MCOs contract with dermatologists to provide these services to their members. The access standard for urban and semi-urban counties is that a dermatologist be available within 25 miles of the member's residence. For rural and frontier counties, a dermatologist should be available within 100 miles of the member's residence.
Internal Medicine	Physicians specializing in internal medicine, internists, deal with the prevention, diagnosis, and treatment of adult diseases. The access standard for urban and semi-urban counties is that an internist be available within 25 miles of the member's residence. For rural and frontier counties, an internist should be available within 100 miles of the member's residence.
Gastroenterology	Gastroenterologists are doctors who specialize in diseases of the digestive tract. The KanCare MCOs contract with gastroenterologists to provide these services to their members. The access standard for urban and semi-urban counties is that a gastroenterologist be available within 25 miles of the member's residence. For rural and frontier counties, a gastroenterologist should be available within 100 miles of the member's residence.
General Surgery	A general surgeon is a physician who has been educated and trained in the diagnosis and preoperative, operative, and postoperative management of patient care. The KanCare MCOs contract with general surgeons to provide these services to their members. The access standard for urban and semi-urban counties is that a general surgeon be available within 25 miles of the member's residence. For rural and frontier counties, a general surgeon should be available within 100 miles of the member's residence.
Hematology/Oncology	Hematologists are doctors who specialize in diagnosis, treatment, and management of blood disorders. The KanCare MCOs contract with hematologists to provide these services to their members. The access standard for urban and semi-urban counties is that a hematologist be available within 25 miles of the member's residence. For rural and frontier counties, a hematologist should be available within 100 miles of the member's residence.

CanCare	Negative and destructive and destructive in the traction of growth of growth and destructive and ill infects. The Kan Care
Neonatology	Neonatologists are doctors who specialize in the treatment of newborn infants—especially premature and ill infants. The KanCare MCOs contract with neonatologists to provide these services to their members. The access standard for urban and semi-urban counties is that a neonatologist be available within 25 miles of the member's residence. For rural and frontier counties, a neonatologist should be available within 100 miles of the member's residence.
Nephrology	Nephrologists are doctors who specialize in diagnosis and management of kidney diseases. The KanCare MCOs contract with nephrologists to provide these services to their members. The access standard for urban and semi-urban counties is that a nephrologist be available within 25 miles of the member's residence. For rural and frontier counties, a nephrologist should be available within 100 miles of the member's residence.
Neurology	Neurologists are doctors who specialize in diagnosis and treatment of disorders of the nervous system. The KanCare MCOs contract with neurologists to provide these services to their members. The access standard for urban and semi-urban counties is that a neurologist be available within 25 miles of the member's residence. For rural and frontier counties, a neurologist should be available within 100 miles of the member's residence.
Neurosurgery	Neurosurgeons are doctors who specialize in brain and spinal surgery. The KanCare MCOs contract with neurosurgeons to provide these services to their members. The access standard for urban and semi-urban counties is that a neurosurgeon be available within 25 miles of the member's residence. For rural and frontier counties, a neurosurgeon should be available within 100 miles of the member's residence.
OB/GYN	An obstetrician/gynecologist (OB/GYN) is a physician who both delivers babies and treats diseases of the female reproductive organs. The KanCare MCOs contract with OB/GYNs, including specialists in maternal fetal medicine and certified nurse midwives, to provide these services to their members. The access standard for urban and semi-urban counties is that an OB/GYN be available within 15 miles of the member's residence. For rural and frontier counties, an OB/GYN should be available within 60 miles of the member's residence.
Ophthalmology	An ophthalmologist is a physician specializing in medical and surgical eye problems. Since ophthalmologists perform operations on eyes, they are both surgical and medical specialists. The KanCare MCOs contract with ophthalmologists to provide these services to their members. The access standard for urban and semi-urban counties is that an ophthalmologist be available within 25 miles of the member's residence. For rural and frontier counties, an ophthalmologist should be available within 100 miles of the member's residence.
Orthopedics	Orthopedists are doctors who specialize in disorders of the bones, ligaments, tendons and joints. The KanCare MCOs contract with orthopedists to provide these services to their members. The access standard for urban and semi-urban counties is that an orthopedist be available within 25 miles of the member's residence. For rural and frontier counties, an orthopedist should be available within 100 miles of the member's residence.
Otolaryngology	An otolaryngologist is a physician who specializes in the diagnosis and treatment of disorders of the head and neck. This specialty is more commonly known as ENT (ear, nose, and throat). The access standard for urban and semi-urban counties is that an otolaryngologist be available within 25 miles of the member's residence. For rural and frontier counties, an otolaryngologist should be available within 100 miles of the member's residence.
Physical Medicine/Rehab	Physical medicine and rehabilitation is an area of medicine that strives to restore and enhance function and quality of life to those with physical impairments or disabilities. A physician in this field, a physiatrist, specializes in restoring function to people with injuries to the muscles, bones, tissues, and nervous system (such as stroke patients). The access standard for urban and semi-urban counties is that a physiatrist be available within 25 miles of the member's residence. For rural and frontier counties, a physiatrist should be available within 100 miles of the member's residence.
Plastic & Reconstructive Surgery	A plastic surgeon specializes in the correction or restoration of form and function. Although cosmetic surgery is the most well-known type of plastic surgery, most plastic surgery is not cosmetic. Plastic surgeons deal with reconstructive surgery as well as the treatment of burns. The access standard for urban and semi-urban counties is that a plastic surgeon be available within 25 miles of the member's residence. For rural and frontier counties, a plastic surgeon should be available within 100 miles of the member's residence.



ancarc	
Podiatry	A podiatrist is a physician who specializes in the diagnosis and treatment of disorders of the foot, ankle, and lower extremities. The access standard for urban and semi-urban counties is that a podiatrist be available within 25 miles of the member's residence. For rural and frontier counties, a podiatrist should be available within 100 miles of the member's residence.
Psychiatrist	A psychiatrist is a physician who specializes in the prevention, diagnosis, and treatment of mental, addictive, and emotional disorders. The KanCare MCOs contract with psychiatrists to provide these services to their members. The access standard for urban and semi-urban counties is that a psychiatrist be available within 15 miles of the member's residence. For rural and frontier counties, a psychiatrist should be available within 60 miles of the member's residence.
Pulmonary Disease	A pulmonologist is a physician who diagnoses and treats diseases and conditions of the lungs and chest. Pulmonology often involves managing patients who need life support and mechanical ventilation. The access standard for urban and semi-urban counties is that a pulmonologist be available within 25 miles of the member's residence. For rural and frontier counties, a pulmonologist should be available within 100 miles of the member's residence.
Urology	Urology focuses on the urinary tract in males and females, and on the reproductive system in males. Urologists diagnose, treat, and manage patients with urological disorders. The organs covered by urology include the kidneys, ureters, urethra, urinary bladder, adrenal gland and the male reproductive organs. The access standard for urban and semi-urban counties is that a urologist be available within 25 miles of the member's residence. For rural and frontier counties, a urologist should be available within 100 miles of the member's residence.
Hospital	Hospitals are healthcare institutions that provide patient treatment by specialized staff and equipment. Hospitals most commonly provide overnight stays for people with serious or life threatening health problems, emergency care, and surgical care. The KanCare MCOs contract with hospitals to provide these services to their members. The access standard for both urban and rural counties is that a hospital be available within 30 miles of the member's residence.
Optometry	An optometrist is a health care professional who is licensed to provide primary eye care services. The KanCare MCOs contract with optometrists to provide these services to their members. The access standard for both urban and rural counties is that an optometrist be available within 30 minutes transport time of the member's residence. The plans have used 30 miles as a proxy for 30 minutes transport time.
Dental Primary Care	Dental primary care includes dental procedures or protocols that attempt to preserve oral hard tissues (teeth) and soft tissues (gums) in good health. Common examples of services include checkups, cleanings, fluoride treatment and sealants. The KanCare MCOs contract with dental providers, including general dentistry practitioners and pediatric dentists, to provide primary dental care services to their members. The access standard for urban and semi-urban counties is that dental primary care be available within 20 miles of the member's residence. For rural and frontier counties, dental primary care should be available within 30 miles of the member's residence.
Retail Pharmacy	Retail pharmacists are medical professionals who prepare and sell prescription drugs as directed by physicians. Pharmacists use their knowledge and training to counsel customers on the appropriate dosages as well as provide instructions concerning the safety of combining certain medications. The KanCare MCOs contract with retail pharmacies to provide these services to their members. The access standard for urban and semi-urban counties is that a retail pharmacy be available within 10 miles of the member's residence. For rural and frontier counties, a retail pharmacy should be available within 30 miles of the member's residence.
Behavioral Health	Behavioral healthcare refers to a continuum of services for individuals at risk of, or suffering from, mental, behavioral, or addictive disorders. The KanCare MCOs contract with behavioral health providers, including mental health and substance use disorder providers, to offer these services to their members. The access standard for urban and semi-urban counties is that behavioral health services be available within 30 miles of the member's residence. For densely-settled rural counties, behavioral health services should be available within 45 miles of the member's residence. For rural and frontier counties, behavioral health services should be available within 60 miles of the member's residence. The KanCare MCOs were instructed to exclude Community Mental Health Centers (CMHCs), Psychiatric Residential Treatment Facilities (PRTFs), and Regional Alcohol and Drug Assessment Centers (RADACs) when creating these maps, as all of these providers must be in network for all plans due to the nature of service they provide.